March 12, 2007 Updated Sept. 17, 2007 800-424-2432







Refer to KI Terms & Conditions document or visit ki.com.

0.1.01.0	0.1101. B. 1. 0.1.0. 2		
Quick Ship Purchase Order Cover Sheet		2	
Task/Desk Seating	Kismet® Task Chairs	4	
	Kismet® Task Stool	6	
	Impress® Task Chairs	8	
	Engage® Chairs and Stools	10	
Stacking/Nesting Seating	Rapture® Chairs and Stools	14	
	Versa® Standard Chairs and Stools	16	
	Torsion® Stack Chairs	18	
	Maestro® Chairs	20	
	Matrix® Chairs	22	
	Perry® Chairs	24	
Portico™ Tables	Fixed Leg	26	
	Folding Leg	28	
Trek® Tables	Fixed Leg	30	
	Folding Leg	32	
E-Series® Lateral Files	Lateral Files	34	
E-Series® Vertical Files	Vertical Files/Accessories	36	
E-Series® Pedestals	Mobile	38	
	Freestanding	40	
	Hanging	42	
Preconfigured Lateral Files	700 Series® Drawer Units	44	
Preconfigured Multimedia Storage	700 Series® Cupboard/Lateral	48	
Bookcases	700 Series® 15" Deep	50	
Vertical Files	700 Series® Letter/Legal Size Documents	52	
Vertical File Accessories	Vertical File Accessories	54	
Pedestals - Mobile and Freestanding	700 Series®	56	
Pedestals - Hanging	700 Series®	58	
WorkZone® Typicals	WorkZone® Typicals	60	
WorkZone® Worksurfaces	Basic	62	
	Transitional	68	
WorkZone® Components	Privacy Screens	70	
	Universal Overhead Storage	72	
	Universal Tasklights	74	
Adjustable WorkZone®	Worksurfaces	76	
700 Series® Desk	Desk/Returns/Corner	78	
	Bridges	80	
	Overhead Storage	82	
	Tackboards/Screens	84	
Folding Chairs and Stools	Folding Chairs - 05	86	
DuraLite® Lightweight Folding Tables	DuraLite® Lightweight Folding Tables	88	
Heritage Basic Folding Tables	Heritage Basic Folding Tables	90	
Index	Index	92	

Quick Ship Purchase Order Cover Sheet

QUICK SHIP PURCHASE ORD Fax Order to 1-800-405-2264 NOTE: COMPLETE DATA FIELDS ONLY IF DETAILS ARE NOT INCLUDE							
TO ORDER ENTRY DEPARTMENT	DATE # OF PAGES						
 QUICK SHIP PROGRAM REQUIREMENTS A completed Quick Ship Purchase Order Cover Sheet must accompany all Quick Ship Purchase Orders. All products on purchase order must be identified Quick Ship model number and options. All Quick Ship products will ship directly from the KI manufacturing facility in 10 working days or less. 	Purchase Order # Customer Name Account # Address City/State/Zip Order Contact Name Order Contact Phone Order Contact Email Order Contact Fax KI Quote(s) #						
 All Quick Ship purchase orders received after 2PM CST will be acknowledged as received the next working day. All Quick Ship purchase orders must be received with complete and correct information. If an order is received with missing, incomplete, or incorrect information, the quick ship leadtime will not begin until all questions are confirmed in writing. All Quick Ship purchase orders received are non-cancellable and non-returnable. 	Contract # DELIVERY INFORMATION Ship To						
	CALL BEFORE DELIVERY If yes: 24hrs 48hrs 72hrs Other RECEIVING Hours of Operation Truck Size Limitation						
ADDITIONAL COMMENTS/SPECIAL INSTRUCTIONS OSP. OSP. OSP. OSP. OSP. OSP.							

A full-sized reprint of this document may be copied from the inside back cover of this pricelist or downloaded from ki.com/qsp



Quick Ship Purchase Order Cover Sheet

Task/Desk Seating Kismet® Task Chairs

			MODEL NUMBER			
			MODEL NOMBEK			
						Approx.
			Basic	Upholstery		Packaged
	MODEL	Features	Model	Color	Base	Weight
	Midback Task Chair, Simple Function	No Arm	KI42/NA			30#
	Swivel seatBack height adjustment	T-Arm	KI42/BR5			30#
	Seat depth adjustmentNo arm or T-arm					
	Pedestal base available in black only					
KISM						
	Midback Task Chair, Advanced Function • Back angle adjusts	No Arm	KI44/NA			34#
	Seat angle adjusts	T-Arm	KI44/BR5			34#
	Back height adjustmentNo arm or T-arm					
	Pedestal base available in black only					
KISM						
	Highback Task Chair, Simple Function • Swivel seat	No Arm	KI46/NA			35#
	 Back height adjustment 	T-Arm	KI46/BR5			35#
	Seat depth adjustmentNo arm or T-arm					
	Pedestal base available in black only					
KISM ?						
INOWI			1/140 214			10#
	Highback Task Chair, Advanced Function Back angle adjustment	No Arm T-Arm	KI48/NA KI48/BR5			40# 40#
	Seat angle adjustment	17/1111	1/140/01/0			10 <i>1</i> 1
	Back height adjustment No arm or T-arm					
	Fixed or free-floating seat and backPedestal base available in black only					
KISM						
			A	B	•	
			_	_	_	

HOW TO ORDER

Indicate the following information on order

- Quantity of each item.
 Model number, including options. See
 "How To Build a Model Number".
- 3. Any special service required.

Note: • The indicates that a choice is required.

• The absence of the indicates that no choice is required.

HOW TO BUILD A MODEL NUMBER

A Select basic model.

B Select quick ship fabric options. **1FBB** = Blueberry

= Black Iron 1FBI

1FSZ = Shiraz 1FTG = Tungsten **1FTM** = Tumeric

Additional fabric options are available with standard lead times.

Select base option.

= Carpet casters = Hard floor casters

INFORMATION

Order QuantityMaximum Kismet® Order Quantity - 25 chairs



Task/Desk Seating Kismet® Task Chairs

Delivered Pricing
Fabric Grade
1
\$ 220
275
\$ 260
314
\$ 239 294
294
A 200
\$ 322 377

SPECIAL SERVICES

Special Carton Marking

With specially marked information

N/C

Shipping Shipped k.d. freight prepaid f.o.b. LaVerne, California 91750 factory. Freight class #125.

Task/Desk Seating Kismet® Task Stool

			MODEL NUMBER			
	MODEL	Features	Basic Model	Upholstery Color	Base	Approx. Packaged Weight
Highback Stool	No Arm, Plastic Footring	KI47/NA/PL			39#	
\wedge	Swivel seatBack height adjustment	No Arm, Chrome Footring	KI47/NA/CH			39#
	Seat depth adjustment	T-Arm, Plastic Footring	KI47/BR5/PL			39#
	Seat depth adjustment Seat height from 23"-33" No arm or T-arm	T-Arm, Chrome Footring	KI47/BR5/CH			39#
	Pedestal base available in black only					
	•					
KISM						
\	T-Arms					
			A	B	•	
				U	U	

HOW TO ORDER

Indicate the following information on order

- Quantity of each item.
 Model number, including options. See
 "How To Build a Model Number".
- 3. Any special service required.

Note: • The indicates that a choice is required.

 The absence of the indicates that no choice is required.

HOW TO BUILD A MODEL NUMBER

A Select basic model.

B Select quick ship fabric options.

1FBB = Blueberry 1FBI = Black Iron

1FSZ = Shiraz 1FTG = Tungsten **1FTM** = Tumeric

Additional fabric options are available with standard lead times.

Select base option.

= Carpet casters = Hard floor casters

INFORMATION

Order QuantityMaximum Kismet® Order Quantity - 25 chairs



Task/Desk Seating Kismet® Task Stool

Delivered Pricing
Fabric Grade

\$ 303

339

358

394

SPECIAL SERVICES

Special Carton Marking

With specially marked information

N/C

Shipping Shipped k.d. freight prepaid f.o.b. LaVerne, California 91750 factory. Freight class #125.

Task/Desk Seating Impress® Task Chairs

			MODEL N	UMBER				
	MODEL	Features	Basic Model	Seat Slide	Back Panel	Upholstery Color	Base	Approx. Packaged Weight
	Impress® Task Chair - Free Float • 2-1/2" thick foam cushioned seat	No Arm	KI62	SLD	Poly			42#
	2-1/2" thick foam cushioned seatSynchronized free-floating back	Adjustable T-Arm	KI62/JR37	SLD	Poly			51#
	Back height adjustment Multiple-position back lock							
	 Multiple-position back lock Pedestal base available in black only 							
	,							
a fl a								
IMPR								
							L .	
			A	B	•	•		
			_				_	

HOW TO ORDER

Indicate the following information on order

- Quantity of each item.
 Model number, including options. See
 "How To Build a Model Number".
- 3. Any special service required.

Note: • The indicates that a choice is required.

 The absence of the indicates that no choice is required.

HOW TO BUILD A MODEL NUMBER

- A Select basic model.
- B Select seat option.

SLD = Sliding seat; add \$40

Select back panel.

Poly = Poly Back

Select quick ship fabric options.

1FBB = Blueberry 1FBI = Black Iron 1FSZ = Shiraz **1FTG** = Tungsten **1FTM** = Tumeric

Additional fabric options are available with standard lead times.

Select base option.

= Carpet casters

= Hard floor casters

INFORMATION

Order Quantity

Maximum Impress® Order Quantity - 25 chairs



Task/Desk Seating Impress® Task Chairs

Delivered Pricing Fabric Grade

\$ 417

525

SPECIAL SERVICES

Special Carton Marking

With specially marked information

N/C

Shipping Shipped k.d. freight prepaid f.o.b. LaVerne, California 91750 factory. Freight class #125.

			MODEL NUMBER				
	MODEL	Features	Basic Model	Base	Frame Color	Upholstery Color	Approx. Packaged Weight
	Armless Chair Back flex Seat depth adjustment Forward seat tilt Variable position back lock Back height adjustment	Poly Back, No Arm	ENGP/NA		BL		53#
ENGP							
	Fixed Arm Chair Back flex Seat depth adjustment Forward seat tilt Variable position back lock Back height adjustment	Poly Back, Fixed Arm	ENGP/FA		BL		59#
ENGP							
	Armchair with Height Adjustable Arm, Pivoting Armcaps Back flex Seat depth adjustment Forward seat tilt Variable position back lock	Poly Back, Hgt. Adj. Arm, Pivot Armcap	ENGP/AA		BL		60#
ENGP	Back height adjustment						
			A	lacksquare	•		

HOW TO ORDER

Indicate the following information on order

- Quantity of each item.
 Model number, including options. See
 "How To Build a Model Number".
- 3. Any special service required.

Note: • The indicates that a choice is required.

• The absence of the indicates that no choice is required.

HOW TO BUILD A MODEL NUMBER

A Select basic model.

B Select base option.

= Carpet casters

<u>S</u> U = Hard floor casters

= Universal casters

Select frame color.

BL = Black

Select quick ship fabric options.

1FBB = Blueberry **1FBI** = Black Iron

1FSZ = Shiraz

1FTG = Tungsten

1FTM = Tumeric

Additional fabric options are available with standard lead times.

INFORMATION

Order QuantityMaximum Engage® Order Quantity - 25 chairs



Delivered Pricing Fabric Grade

\$ 617

\$ 742

\$ 816

SPECIAL SERVICES

Special Carton Marking

With specially marked information

N/C

Shipping Shipped assembled freight prepaid f.o.b. Green Bay, Wisconsin 54302 factory. Freight class #125.

			MODEL NUMBER				
	MODEL	Features	Basic Model	Base	Frame Color	Upholstery Color	Approx. Packaged Weight
	Armless Stool Back flex Seat depth adjustment Variable position back lock Back height adjustment	Poly Back, No Arm	ENGSP/NA		BL		59#
ENGSP							
	Fixed Arm Stool Back flex Seat depth adjustment Variable position back lock Back height adjustment	Poly Back, Fixed Arm	ENGSP/FA		BL		67#
ENGSP							
	Arm Stool with Height Adjustable Arm, Pivoting Armcap Back flex Seat depth adjustment Variable position back lock Back height adjustment	Poly Back, Hgt. Adj. Arm, Pivot Armcap	ENGSP/AA		BL		68#
ENGSP	,						
			A	B	•	•	J

HOW TO ORDER

Indicate the following information on order

- Quantity of each item.
 Model number, including options. See
 "How To Build a Model Number".
- 3. Any special service required.

Note: • The indicates that a choice is required.

• The absence of the indicates that no choice is required.

HOW TO BUILD A MODEL NUMBER

- A Select basic model.
- B Select base option.
- = Carpet casters
- <u>S</u> U = Hard floor casters
 - = Universal casters
- Select frame color.
 - BL = Black

1FTM = Tumeric

Select quick ship fabric options.

1FBB = Blueberry **1FBI** = Black Iron 1FSZ = Shiraz 1FTG = Tungsten

Additional fabric options are available with standard lead times.

INFORMATION

Order QuantityMaximum Engage® Order Quantity - 25 chairs



Delivered Pricing
Fabric Grade
1
\$ 728
\$ 852
\$ 926

SPECIAL SERVICES

Special Carton Marking

With specially marked information

Shipping Shipped assembled freight prepaid f.o.b. Green Bay, Wisconsin 54302 factory. Freight class #125.

Stacking/Nesting Seating Rapture® Chairs and Stools

				JMBER				
	MODEL	Features	Basic Model	Frame Color	Seat & Back Color	Glide Option	Upholstery Color	Approx. Packaged Weight
Four-Leg Armless Chair	Poly Seat/Back	RAPNAP					19#	
	Poly, fabric or combination of bothStackable	Uph Seat/Poly Back	RAPNAUS					22#
DADD								
RAPP RAPU								
	Four-Leg Armchair Poly, fabric or combination of both	Poly Seat/Back	RAPWAP					21#
4 h	Poly, fabric or combination of bothArm version	Uph Seat/Poly Back	RAPWAUS					23#
	Stackable							
U RAPP								
RAPP RAPU								
			A	$lackbox{lack}{lack}$	•			

HOW TO ORDER

Indicate the following information on order

- Quantity of each item.
 Model number, including options. See
 "How To Build a Model Number".
- 3. Any special service required.

Note: • The indicates that a choice is

 The absence of the indicates that no choice is required.

HOW TO BUILD A MODEL NUMBER

- A Select basic model.
- B Select frame color.

BL	= Black	
CH	= Chrome	
LG	= Light Tone	
WG	= Warm Grey	

Other KI frame colors and fabric options are available outside the QSP Program with standard leadtimes.

,	SCIECT	stal allu back culul.	
	PBL	= Black	
	PLG	= Light Tone	
	PWG	= Warm Grey	

Select glide option. = Plastic

Select quick ship fabric options.

1FBB	= Blueberry
1FBI	= Black Iron
1FSZ	= Shiraz
1FTG	= Tungsten
1FTM	= Tumeric

Other KI frame colors and fabric options are available outside the QSP Program with standard leadtimes.

INFORMATION

Order Quantity Maximum Rapture® Order Quantity - 25



Stacking/Nesting Seating Rapture® Chairs and Stools

Delivered Pricing Unupholstered	Delivered Pricing Fabric Grade 1
\$ 209	
N/A	253
\$ 224	
N/A	267

SPECIAL SERVICES

Special Carton Marking

With specially marked information

Shipping Shipped assembled freight prepaid f.o.b. Green Bay, Wisconsin 54302 factory. Freight class #125.

Stacking/Nesting Seating Versa® Standard Chairs and Stools

			MODEL	NUMBE	R		
	MODEL	Features	Basic Model	Frame Color	Upholstery Color	Glide Option	Approx. Packaged Weight
VRUP	Four-Leg Armless Chair Back and seat are foam cushioned and upholstered Round tubular steel frame "Kick back" rear leg style enhances stability Ganger welded to frame and finished to match frame Stacking	Uph, Non-Ganging	96NAL				19#
VRUP	Four-Leg Armchair Back and seat are foam cushioned and upholstered Round tubular steel frame "Kick back" rear leg style enhances stability Molded nylon arms Ganger fastened to armrest Stacking	Uph, Non-Ganging	96WAL				20#
VRUP	Sled Base Armless Chair Back and seat are foam cushioned and upholstered Round tubular steel frame Ganging version available. Ganger welded to frame and finished to match frame NONSTACKING	Uph, Non-Ganging	96NAS				23#
VRUP	Sled Base Armchair Back and seat are foam cushioned and upholstered, polypropylene or wood Round tubular steel frame Molded nylon arms Ganger fastened to armrest NONSTACKING	Uph, Non-Ganging	96WAS				27#
			•	B	•	•	

HOW TO ORDER

Indicate the following information on order

- Quantity of each item.
 Model number, including options. See
 "How To Build a Model Number".
- 3. Any special service required.

Note: • The indicates that a choice is required.

• The absence of the indicates that no choice is required.

HOW TO BUILD A MODEL NUMBER

A Select basic model.

B Select frame color.

End caps will match frame color, unless frame is chrome or hammertone (then

BL	= Black
CH	= Chrome
LG	= Light Tone
WC	G = Warm Grey
Oth	er KI frame colors and fabric options
are	available outside the QSP Program

with standard leadtimes. • Select quick ship fabric options.

1FBB	= Blueberry
1FBI	= Black Iron
1FSZ	= Shiraz
1FTG	= Tungsten
1FTM	= Tumeric
Other KI	frame colors and fabric ontions

are available outside the QSP Program

with standard leadtimes.

Select glide option.

NGL = No glides = Sled base non-skid glides = Plastic glides = Steel glides (standard)

INFORMATION

Order Quantity Maximum Versa® Order Quantity - 25



Stacking/Nesting Seating Versa® Standard Chairs and Stools

Delivered Pricing Fabric Grade
1
\$ 333
\$ 351
\$ 442
\$ 459

SPECIAL SERVICES

Special Carton Marking

With specially marked information

Shipping Shipped assembled freight prepaid f.o.b. Green Bay, Wisconsin 54302 factory. Freight class #125.

Stacking/Nesting Seating Torsion® Stack Chairs

			MODEL	NUMBE	R			
	MODEL	Features	Basic Model	Frame Color	Seat & Back Color	Armrest Color	Upholstery Color	Approx. Packaged Weight
TIP	Four-Leg Chair Flex back No arm Stacks Glide is plastic and standard	Polypropylene Upholstered	TLNAP					22# 24#
TLP TLU	Four-Leg Armchair Flex back Stacks Glide is plastic and standard	Polypropylene Upholstered	TLFAP TLFAU					23# 25#
TSP TSU	Full Sled Base Chair • Flex Back • No arm • Stacks • Glide is an option	Polypropylene Upholstered	TSNAP TSNAU					22# 24#
TSP TSU	Full Sled Base Armchair • Flex back • NONSTACKING • Glide is an option	Polypropylene Upholstered	TSFAU TSFAU					23# 25#
			A	B	•		•	

HOW TO ORDER

Indicate the following information on order

- 1. Quantity of each item.
- 2. Model number, including options. See "How To Build a Model Number".
- 3. Any special service required.

Note: • The indicates that a choice is required.

 The absence of the indicates that no choice is required.

HOW TO BUILD A MODEL NUMBER

A Select basic model.

B Select frame color.

= Black СН = Chrome = Light Tone LG = Warm Grey

The metal back support matches the

When chrome frames are specified, back support matches seat and back color. The arm support and tablet arm support match the frame color.

Other KI frame colors, seat & back poly colors and fabric options are available outside the QSP Program with standard leadtimes.

Select	seat and back color.
PBL	= Black
PLG	= Light Tone
PWG	= Warm Grey

Select armrest color.

= Black AWG = Warm Grey

Select quick ship fabric options. **1FBB** = Blueberry 1FBI = Black Iron **1FSZ** = Shiraz 1FTG = Tungsten
1FTM = Tumeric

Other KI frame colors, seat & back poly colors and fabric options are available outside the QSP Program with standard leadtimes.

OPTIONS

Glides

Glides
For glides, add one of the following to the end of the model number:
GBL=Plastic glide; No Charge
GNM=Non-marring glide; No Charge
GNS=Non-skid glide; \$20 List Upcharge
GSS=Stainless Steel glide; \$20 List Upcharge



Stacking/Nesting Seating Torsion® Stack Chairs

Delivered Pricing Fatric Grade			
Delivered Pricing Fabric Grade		Delivered Pricing	
Unuphotstered 1 \$ 211 N/A 358 \$ 320 N/A 466 \$ 211 N/A 358	Delivered Pricing	Fabric Grade	
\$ 320 N/A 466 \$ 211 N/A 358	Unupholstered	1	
\$ 320 N/A 466 \$ 211 N/A 358			
N/A 466 \$ 211 N/A 358 \$ 320	N/A	358	
N/A 466 \$ 211 N/A 358 \$ 320			
N/A 466 \$ 211 N/A 358 \$ 320			
N/A 466 \$ 211 N/A 358 \$ 320			
N/A 466 \$ 211 N/A 358 \$ 320			
N/A 466 \$ 211 N/A 358 \$ 320			
N/A 466 \$ 211 N/A 358 \$ 320	\$ 320		
\$ 211 N/A 358		466	
N/A 358			
N/A 358			
N/A 358 \$ 320			
N/A 358			
N/A 358			
N/A 358 \$ 320	+ a		
\$ 320		050	
	N/A	308	
N/A 466			
	N/A	466	

INFORMATION

Order Quantity Maximum Torsion® Order Quantity - 25 chairs

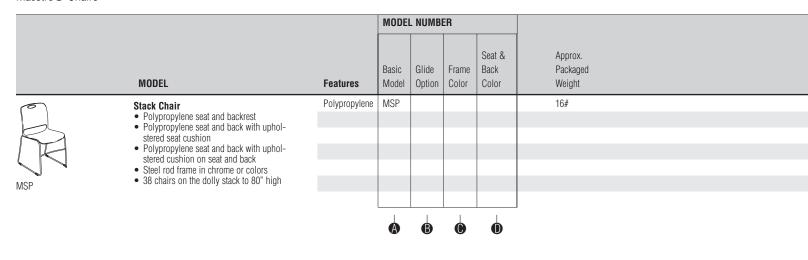
SPECIAL SERVICES

Special Carton Marking

With specially marked information

Shipping Shipped assembled freight prepaid f.o.b. Green Bay, Wisconsin 54302 factory. Freight class #125.

Stacking/Nesting Seating Maestro® Chairs



HOW TO ORDER

Indicate the following information on order

- 1. Quantity of each item.
- 2. Model number, including options. See "How To Build a Model Number".
- 3. Any special service required.

Note: • The indicates that a choice is required.

 The absence of the indicates that no choice is required.

HOW TO BUILD A MODEL NUMBER

A Select basic model.

B Select glide option.

= No glide = Stainless steel glides Any glide option has \$5 upcharge.

Select frame color.

= Black BL CH = Chrome = Light Tone = Warm Grey

Other KI glide options, frame colors, seat & back poly colors and fabric options are available outside the QSP Program with standard leadtimes.

Select seat and back color.

PBL = Black = Light Tone = Warm Grey PLG PWG

Other KI glide options, frame colors, seat & back poly colors and fabric options are available outside the QSP Program with standard leadtimes.

INFORMATION

Order Quantity

Maximum Maestro® Order Quantity - 100



Stacking/Nesting Seating Maestro® Chairs

Delivered Pricing

\$ 120

SPECIAL SERVICES

Special Carton Marking

With specially marked information

Shipping Shipped assembled freight prepaid f.o.b. Green Bay, Wisconsin 54302 factory. Freight class #125.

Stacking/Nesting Seating Matrix® Chairs

MODEL NUMBER Seat & Approx. Glide Frame Back Packaged MODEL **Features** Model Option Color Color Weight Armless Stack Chair Polypropylene seat and backrest Steel rod frame in chrome or colors 17# Polypropylene MX •

HOW TO ORDER

Indicate the following information on order

- 1. Quantity of each item.
- 2. Model number, including options. See "How To Build a Model Number".
- 3. Any special service required.

Note: • The indicates that a choice is required.

 The absence of the indicates that no choice is required.

HOW TO BUILD A MODEL NUMBER

- A Select basic model.
- **B** Select glide option.

= Stainless steel glides; add \$5

Select frame color.

= Black СН = Chrome = Light Tone

WG = Warm Grey
Other KI glide options, frame colors, seat & back poly colors and fabric options are available outside the QSP Program with standard leadtimes.

Select seat and back color.

001001 30	at and back color.
PBL	= Black
PLG	= Light Tone
PWG	= Warm Grey
Other KI	glide options, frame colors, seat

& back poly colors and fabric options are available outside the QSP Program with standard leadtimes.

INFORMATION

Order Quantity

Maximum Matrix® Order Quantity - 100



Stacking/Nesting Seating Matrix® Chairs

Delivered Pricing

\$ 173


SPECIAL SERVICES

Special Carton Marking

With specially marked information

Shipping Shipped assembled freight prepaid f.o.b. Green Bay, Wisconsin 54302 factory. Freight class #125.

Stacking/Nesting Seating Perry® Chairs



HOW TO ORDER

Indicate the following information on order

- 1. Quantity of each item.
- 2. Model number, including options. See "How To Build a Model Number".
- 3. Any special service required.

Note: • The indicates that a choice is

 The absence of the indicates that no choice is required.

HOW TO BUILD A MODEL NUMBER

- A Select basic model.
- B Select glide option.

= No glide = Stainless steel glides; add \$5

,	Select	trame color.	
	BL	= Black	
	CH	= Chrome	
	LG	= Light Tone	
	WG	= Warm Grey	

Other KI glide options, frame colors, seat & back poly colors and fabric options are available outside the QSP Program with standard leadtimes.

Select seat and back color. When specifying an upholstered chair, a backrest back panel color must be speci-

= Black PBL

PLG = Light Tone PWG = Warm Grey

Other KI glide options, frame colors, seat & back poly colors and fabric options are available outside the QSP Program with standard leadtimes.

INFORMATION

Order Quantity Maximum Perry® Order Quantity - 100



Stacking/Nesting Seating Perry® Chairs

Delivered Pricing

\$ 205

SPECIAL SERVICES

Special Carton Marking

With specially marked information

Shipping Shipped assembled freight prepaid f.o.b. Green Bay, Wisconsin 54302 factory. Freight class #125.

Portico[™] Tables

				MODEL	IIIMDED				
			MODEL NUMBER						
	MODEL	Features	AxBxC	Basic Model	Edge Style	Edge Color	Surface Finish	Base Finish	Plastic End Cap Color
T	Square Tables, LX Base	LX Base	36 x 36"	PS3FX					
\times		LX Base	42 x 42"	PS35FX					
FIX									
	Round Tables, LX Base	LX Base	36" Diameter	PR3FX					
A A	,	LX Base	42" Diameter	PR35FX					
PFIX		LX Base	48" Diameter	PR4FX					
'FIX									
	Rectangular Tables, T Base	T Base	18 x 60"	P155F					
		T Base	18 x 72"	P156F					
PFIX		T Base	24 x 48"	P24F					
11/4		T Base	24 x 60"	P25F					
		T Base	24 x 72"	P26F					
		T Base	30 x 60"	P255F					
		T Base	30 x 72"	P256F					
		T Base	36 x 72"	P36F					
	Racetrack Tables, T and TT Bases	T Base	36 x 72"	P036F					
B									
PFIX		Thur. TT D	00 40 444"	DATORES					
В	Boat Shape Tables, TT Base Tables with four TT bases have a two-piece	Three TT Bases	36 X 48 X 144"	P412BF3					
A A	top								
C C									
PFIX									
				A	B	•	•		

HOW TO ORDER

Indicate the following information on order

- Quantity of each item.
 Model number, including options. See
 "How To Build a Model Number".
- 3. Any special service required.

Note: • The indicates that a choice is required.

• The absence of the indicates that no choice is required.

HOW TO BUILD A MODEL NUMBER

- A Select basic model.

B Select edge style.

54B = 1-1/4" Vinyl bullnose
74P = 74P edge

Select edge color.

EBL = Black = Light Tone ELG EWG = Warm Grey

Select surface finish.

LCX = Cherry Storm LGE = Grey **LKM** = Kensington Maple LMR = Misted Zephyr = Shadow Zephyr = Silicon evolv LSR LSV

Select base finish. BL = Black

СН	= Chrome	
LG	= Light Tone	
WG	= Warm Grev	

,	Select	piastic end cap color.	
	PBL	= Black	
	PLG	= Light Tone	
	PWG	= Warm Grey	Ī

INFORMATION

Order Quantity Maximum Portico™ Tables Order Quantity -25 tables



Portico[™] Tables Fixed Leg

•			
Approx.	1-1/4" Vinyl		
Packaged	Bullnose	74P Edge	
Weight	(54B)	(74P)	
68#	\$ 516	\$ 608	
85#	684	828	
73#	\$ 466	\$ 636	
86#	669	828	
132#	687	844	
65#	\$ 524	\$ 632	
67#	562	645	
70#	512	596	
75#	539	670	
90#	628	705	
93#	583	712	
108#	646	766	
118#	691	844	
115#	\$ 860	\$ 1183	
260#	\$ 2034	\$ 2617	
		¥ ==:::	

OPTIONS

Base Options
Casters:
Black only. Add a "/C" to end of model number for casters. Casters are factory installed, not field installable.
Upcharge is list \$41 per table.

SPECIAL SERVICES

Special Carton Marking

With specially marked information

N/C

ShippingShipped **k.d. freight prepaid f.o.b. Green Bay, Wisconsin 54302** factory. Freight class

Portico[™] Tables Folding Leg

				MODEL NUMBER						
	MODEL	Features	AxB	Basic Model	Edge Style	Edge Color	Surface Finish	Base Finish	Plastic End Cap Color	Approx. Packaged Weight
	Rectangular Tables, T Base	T Base	18 x 60"	P155ST						72#
		T Base	18 x 72"	P156ST						78#
PFLD B		T Base, Short Fold	24 x 48"	P24ST						71#
PFLU		T Base	24 x 60"	P25ST						85#
		T Base	24 x 72"	P26ST						95#
		T Base	30 x 60"	P255ST						100#
		T Base	30 x 72"	P256ST						112#
		T Base	36 x 72"	P36ST						125#
	Racetrack Tables (Oval), TT Base	32" TT Base	36 x 72"	P036ST						120#
B										
PFLD										
				A	B	•				

HOW TO ORDER

Indicate the following information on order

- Quantity of each item.
 Model number, including options. See
 "How To Build a Model Number".
- 3. Any special service required.

Note: • The indicates that a choice is required.

• The absence of the indicates that no choice is required.

HOW TO BUILD A MODEL NUMBER

- A Select basic model.

B Select edge style.

54B = 1-1/4" Vinyl bullnose
74P = 74P edge

Select edge color.

EBL = Black = Light Tone = Warm Grey ELG EWG

Select surface finish.

LCX = Cherry Storm LGE = Grey **LKM** = Kensington Maple LMR = Misted Zephyr = Shadow Zephyr = Silicon evolv LSR LSV

Select base finish. BL = Black

CH	= Chrome	
LG	= Light Tone	
WG	= Warm Grev	

,	Select	plastic end cap color.	
	PBL	= Black	
	PLG	= Light Tone	
	PWG	= Warm Grey	

INFORMATION

Order Quantity Maximum Portico™ Tables Order Quantity -25 tables



Portico[™] Tables Folding Leg

<u> </u>		
1-1/4" Vinyl		
Bullnose	74P Edge	
(54B)	(74P)	
\$ 765	\$ 932	
787	942	
752	959	
770	972	
878	1001	
 826	1032	
891	1075	
998	1183	
\$ 1064	\$ 1530	

OPTIONS

Base Options
Casters:
Black only. Add a "/C" to end of model number for casters. Casters are factory installed, not field installable.
Upcharge is list \$41 per table.

SPECIAL SERVICES

Special Carton Marking

With specially marked information

N/C

ShippingShipped **k.d. freight prepaid f.o.b. Green Bay, Wisconsin 54302** factory. Freight class

Trek® Tables

- I IAOG LOG									
				MODEL 1	NUMBER				
				Basic	Edge	Edge	Surface	Base	
	MODEL		AxBxC	Model	Style	Color	Finish	Finish	Base
	Square Tables, X Base	X Base	36 x 36"	TS3FX					
A A	•	X Base	42 x 42"	TS35FX					
TFX B									
TFX									
	Round Tables, X Base	X Base	36" Diameter	TR3FX					
A A		X Base	42" Diameter	TR35FX					
		X Base	48" Diameter	TR4FX					
TFX									
	Rectangular Tables, T Base	T Base	18 x 60"	T155F					
\$ \$ A		T Base	18 x 72"	T156F					
TFX B		T Base	24 x 48"	T24F					
117		T Base	24 x 60"	T25F					
		T Base	24 x 72"	T26F					
		T Base	30 x 60"	T255F					
		T Base	30 x 72"	T256F					
		T Base	36 x 72"	T36F					
	Racetrack Tables (Oval), T and TT Bases	T Base	36 x 72"	T036F					
TFX B									
		Thron TT Doors	26 v 40 v 144"	TATOREO					
B	Boat Shape Tables, TT Base Tables with four TT bases have a two-piece	Three TT Bases	30 X 46 X 144	T412BF3					
A	top								
• C									
TFX									
				A	B	•	•		•

HOW TO ORDER

Indicate the following information on order

- Quantity of each item.
 Model number, including options. See
 "How To Build a Model Number".
- 3. Any special service required.

Note: • The indicates that a choice is required.

 The absence of the indicates that no choice is required.

HOW TO BUILD A MODEL NUMBER

- A Select basic model.

B Select edge style.

54B = 1-1/4" Vinyl bullnose
74P = 74P edge

Select edge color.

EBL = Black = Light Tone ELG EWG = Warm Grey

Select surface finish. **LCX** = Cherry Storm LGE = Grey LKM = Kensington Maple LMR = Misted Zephyr = Shadow Zephyr = Silicon evolv LSR LSV

Select base finish. BL = Black

СН	= Chrome	
LG	= Light Tone	
WG	– Warm Grey	

Select base option.

4CW = 4 casters

4GB = 4 glides 4MW = 2 casters/2 glides

INFORMATION

Order QuantityMaximum Trek® Tables Order Quantity - 25 tables



Trek® Tables Fixed Leg

Approx.	1-1/4" Vinyl	V	
Packaged	Bullnose	74P Edge	
Weight	(54B)	(74P)	
69#	\$ 584	\$ 644	
86#	773	850	
59#	\$ 580	\$ 618	
73#	674	714	
88#	767	814	
67#	\$ 593	\$ 652	
75#	636	699	
70#	579	637	
80#	610	671	
90#	711	783	
93#	661	727	
105#	731	805	
120#	783	861	
111#	\$ 973	\$ 1071	
290#	\$ 2302	\$ 2532	

SPECIAL SERVICES

Special Carton Marking

With specially marked information

N/C

Shipping Shipped k.d. freight prepaid f.o.b. Green Bay, Wisconsin 54302 factory. Freight class #85.

Trek® Tables

				MODEL						
				MODEL NUMBER						
	MODEL		AxB	Basic Model	Edge Style	Edge Color	Surface Finish	Base Finish	Base	Approx. Packaged Weight
	Rectangular Tables, T Base	T Base	18 x 60"	T155ST						68#
† † A				T156ST						76#
B				T24ST						71#
TFD		T Base	24 x 60"	T25ST						81#
		T Base	24 x 72"	T26ST						91#
		T Base	30 x 60"	T255ST						94#
		T Base	30 x 72"	T256ST						106#
		T Base	36 x 72"	T36ST						121#
	Racetrack Tables (Oval), T or TT Base			T036ST						112#
A CONTRACTOR										
<i>ξ</i>										
TFD										
				A	B	•	•		•	

HOW TO ORDER

Indicate the following information on order

- Quantity of each item.
 Model number, including options. See
 "How To Build a Model Number".
- 3. Any special service required.

Note: • The indicates that a choice is required.

 The absence of the indicates that no choice is required.

HOW TO BUILD A MODEL NUMBER

- A Select basic model.

B Select edge style.

54B = 1-1/4" Vinyl bullnose
74P = 74P edge

Select edge color.

EBL = Black = Light Tone ELG EWG = Warm Grey

Select surface finish.

LCX = Cherry Storm LGE = Grey **LKM** = Kensington Maple LMR = Misted Zephyr = Shadow Zephyr = Silicon evolv LSR LSV

Select base finish. BL = Black

СН	= Chrome
LG	= Light Tone
WG	= Warm Grey

Select base option.

4CW = 4 casters 4GB = 4 glides 4MW = 2 casters/2 glides

INFORMATION

Order QuantityMaximum Trek® Tables Order Quantity - 25 tables



Trek® Tables Folding Leg

•		
1-1/4" Vinyl		
Bullnose	74P Edge	
(54B)	(74P)	
\$ 864	\$ 951	
890	980	
851	937	
871	958	
994	1093	
936	1030	
1010	1110	
1130	1243	
\$ 1206	\$ 1326	

SPECIAL SERVICES

Special Carton Marking

With specially marked information

N/C

Shipping Shipped k.d. freight prepaid f.o.b. Green Bay, Wisconsin 54302 factory. Freight class #85.

E-Series® Lateral Files

			MODEL NUMBER				
	MODEL	WxDxH	Basic Model	Unit Color	Optional Counter- balance Weight	Key Option	Approx. Packaged Weight
ESLTU	 27-1/8" File, 2 High Two 11" drawers with side-to-side hanging folder bars Counterbalance weights are recommended for freestanding units 	30³/ ₃₂ x 18³/ ₃₂ x 27¹/ ₈ " 36³/ ₃₂ x 18³/ ₃₂ x 27¹/ ₈ " 42³/ ₃₂ x 18³/ ₃₂ x 27¹/ ₈ "	EL/362D				110# 120# 138#
ESLTU	 38-1/4" File, 3 High Three 11" drawers with side-to-side hanging folder bars Counterbalance weights are recommended for freestanding units 	36 ³ / ₃₂ x 18 ³ / ₃₂ x 38 ¹ / ₄ "	EL/363D				160#
ESLTU	 49-3/8" File, 4 High Four 11" drawers with side-to-side hanging folder bars Counterbalance weights are recommended for freestanding units 	36³/ ₃₂ x 18³/ ₃₂ x 49³/ ₈ °	EL/364D				200#
ESLTU	 64-1/8" File, 5 High One 13-1/2" receding door with fixed shelf and two adjustable plate dividers Four 11" drawers with side-to-side hanging folder bars Counterbalance weights are recommended for freestanding units 	30 ³ / ₃₂ x 18 ³ / ₃₂ x 64 ¹ / ₈ " 36 ³ / ₃₂ x 18 ³ / ₃₂ x 64 ¹ / ₈ " 42 ³ / ₃₂ x 18 ³ / ₃₂ x 64 ¹ / ₈ "	' EL/365D				228# 250# 284#
			A	B	•	•	1

HOW TO ORDER

Indicate the following information on order

- Quantity of each item.
 Model number, including options. See
 "How To Build a Model Number".
- 3. Any special service required.

Note: • The indicates that a choice is required.

 The absence of the indicates that no choice is required.

HOW TO BUILD A MODEL NUMBER

- A Select basic model.
- **B** Select unit and drawer color.

BL	= Black	
LG	= Light Tone	
WG	= Warm Grey	

Select counterbalance weight.

CBW = With counterbalance

NOCBW = No counterbalance See pricing column for counterbalance weight upcharge.

Select key option.

KA	= Key alike
KS	= Key standard
NLC	= No lock core
	KS

INFORMATION

Folder Bars

Files are configured for side-to-side media storage.

All dimensions shown include 1/8" allowance for glides in recessed position.

Weights

Figures provided are approximate and reflect packaged product without additional acces-

Order Quantity

Maximum E-Series® Files Order Quantity -10 files



E-Series® Lateral Files

*		
	Coun	terbal
	ance	
	Weig	nt
	add t	list
Delivered Pricing	price	
\$ 546	\$	80
600		80
641		80
\$ 811	\$	80
\$ 1023	\$	69
\$ 1076	\$	61
1229		61
1386		61

SPECIAL SERVICES

Special Carton Marking

With specially marked information

N/C

Shipping
Delivered. Shipped k.d. freight prepaid
f.o.b. Pembroke, Ontario K8A 6X7 factory. Freight class #70.

E-Series® Vertical Files

			MODEL NU	IMBER		
	MODEL	WxDxH	Basic Model	Unit Color	Key Option	Approx. Packaged Weight
	27-1/8" File, 2 High	15 x 27 ⁵ / ₈ x 27 ¹ / ₈ "				75#
	 Two 11" drawers with high-sided drawers for drop filing 	18 x 27 ⁵ / ₈ x 27 ¹ / ₈ "	EV182D			80#
	3					
ESVTU						
	 49-3/8" File, 4 High Four 11" drawers with high-sided drawers for drop filing 	15 x 27 ⁵ / ₈ x 49 ³ / ₈ "	EV154D			130#
		18 x 27 ⁵ / ₈ x 49 ³ / ₈ "	EV184D			150#
ESVTU						
	Compressor Follower/Divider • Field-installed	15 x 1 x 8"	EV/1518CF			1#
	Field-installedBlack finish only					
	 Insert in bottom of file drawer; must be manually moved 					
	manaany movod					
VTACU						
			1	1	1	
			A	B	•	

HOW TO ORDER

Indicate the following information on order

- 1 Quantity of each item.
 2 Model number, including options. See "How To Build a Model Number".
 3 Any special service required.

Note: • The indicates that a choice is required.

• The absence of the indicates that no choice is required.

HOW TO BUILD A MODEL NUMBER

- A Select basic model.
- **B** Select unit and drawer color.

BL	= Black	
LG	= Light Tone	
WG	= Warm Grey	

Select key ontion

J	SCIECT	key uption.	
	KA	= Key alike	
	KS	= Key standard	
	NI C	- No lock core	

INFORMATION

HeightAll dimensions shown include 1/8" allowance for glides in recessed position.

WeightsFigures provided are approximate and reflect packaged product without additional acces-

Width

Storage at a 15" width accommodates letter size files; storage at an 18" width accommodates legal size files.

Order QuantityMaximum E-Series® Files Order Quantity -



E-Series® Vertical Files Vertical Files/Accessories

Delivered Pricing
\$ 478
499
\$ 795
826
\$ 12

SPECIAL SERVICES

Special Carton Marking

With specially marked information

N/C

Shipping
Delivered. Shipped k.d. freight prepaid
f.o.b. Pembroke, Ontario K8A 6X7 factory. Freight class #70.

				MODEL NU	JMBER		
	MODEL	Features	WxDxH	Basic Model	Unit Color	Key Option	Approx. Packaged Weight
FCDDII.	Pedestal - PBF • One 9" multimedia storage drawer with hidden pencil drawer • One 12" file drawer • Anti-tip caster on mobile units; counterbalance weight not required	Mobile	15 x 21 ⁵ / ₈ x 24 ¹¹ / ₁₆ "	EP24MPBF			62#
ESPDU	Pedestal - BBF Two 6" box drawers One 12" file drawer Anti-tip caster on mobile units; counterbalance weight not required	Mobile	15 x 21 ⁵ / ₈ x 27 ⁵ / ₈ "	EP24MBBF			65#
ESPDU	Pedestal - FF Two 12" file drawers Counterbalance weight included in mobile unit	Mobile	15 x 21 ⁵ / ₈ x 27 ⁵ / ₈ "	EP24MFF			104#
				A	B	•	1

HOW TO ORDER

Indicate the following information on order

- 1 Quantity of each item.
 2 Model number, including options. See "How To Build a Model Number".
 3 Any special service required.

Note: • The indicates that a choice is required.

• The absence of the indicates that no choice is required.

HOW TO BUILD A MODEL NUMBER

A Select basic model.

B Select unit and drawer color.

= Black LG = Light Tone WG = Warm Grey

Select key option.

= Key alike	
= Key standard	
= No lock core	
	= Key standard

INFORMATION

Height Mobile pedestal include 2-5/16" allowance for casters.

WeightsFigures provided are approximate and reflect packaged product without additional acces-

Order Quantity

Maximum E-Series® Files Order Quantity -



Delivered Pricing \$ 529 \$ 529 \$ 507

SPECIAL SERVICES

Special Carton Marking

With specially marked information

N/C

Shipping
Delivered. Shipped k.d. freight prepaid
f.o.b. Pembroke, Ontario K8A 6X7 factory. Freight class #70.

				MODEL NUMBER				
	MODEL	Features	WxDxH	Basic Model	Unit Color	Optional Counter- balance Weight	Key Option	Approx. Packaged Weight
	Pedestal - PBF • One 9" multimedia storage drawer with hidden pencil drawer • One 12" file drawer	Freestanding	15 x 21 ⁵ / ₈ x 22 ³ / ₈ "	EP24FPBF				62#
ESPDU	 One 12" file drawer Counterbalance is recommended in free-standing pedestals 							
	Pedestal - BBF Two 6" box drawers One 12" file drawer Counterbalance is recommended in free-	Freestanding	15 x 21 ⁵ / ₈ x 25 ⁵ / ₁₆ "	EP24FBBF				66#
ESPDU	standing pedestals							
	Pedestal - FF Two 12" file drawers Counterbalance is recommended in freestanding pedestals	Freestanding	15 x 21 ⁵ / ₈ x 25 ⁵ / ₁₆ "	EP24FFF				65#
FORDU								
ESPDU								
				A	lacksquare	•	•	

HOW TO ORDER

Indicate the following information on order

- Quantity of each item.
 Model number, including options. See
 "How To Build a Model Number".
- 3. Any special service required.

Note: • The indicates that a choice is required.

 The absence of the indicates that no choice is required.

HOW TO BUILD A MODEL NUMBER

A Select basic model.

B Select unit and drawer color.

= Black LG = Light Tone WG = Warm Grey

Select counterbalance weight.

CBW = With counterbalance

NOCBW = No counterbalance See pricing column for counterbalance weight upcharge.

Select key option.

= Key alike
= Key standard
= No lock core

INFORMATION

HeightAll freestanding pedestals include 1/4" allowance for glides in recessed position.

Figures provided are approximate and reflect packaged product without additional acces-

Order Quantity

Maximum E-Series® Files Order Quantity -



E-Series® Pedestals Freestanding

▼	
Delivered Pricing	Counterbal ance Weight add to list price
\$ 492	\$ 116
0 F04	Φ 110
\$ 501	\$ 116
\$ 477	\$ 116

SPECIAL SERVICES

Special Carton Marking

With specially marked information

N/C

Shipping
Delivered. Shipped k.d. freight prepaid
f.o.b. Pembroke, Ontario K8A 6X7 factory. Freight class #70.

E-Series® Pedestals Hanging

				MODEL NUMBER			
	MODEL	Features	WxDxH	Basic Model	Unit Color	Key Option	Approx. Packaged Weight
	Pedestal - BBF • Two 6" box drawers • One 12" file drawer	Hanging	15 x 21 ⁵ / ₈ x 25 ¹ / ₁₆ "	EP24HBBF			64#
ESPDU							
	Pedestal - PBF • One 9" multimedia storage drawer with hidden pencil drawer • One 12" file drawer	Hanging	15 x 21 ⁵ / ₈ x 22 ¹ / ₈ "	EP24HPBF			60#
ESPDU	• One 12" file drawer						
	Pedestal - FF ■ Two 12" file drawers	Hanging	15 x 21 ⁵ / ₈ x 25 ¹ / ₁₆ "	EP24HFF			63#
ESPDU							
				•	B	•	

HOW TO ORDER

Indicate the following information on order

- form:
 1. Quantity of each item.
 2. Model number, including options. See "How To Build a Model Number".
 3. Any special service required.

Note: • The indicates that a choice is required.

•The absence of the indicates that no choice is required.

HOW TO BUILD A MODEL NUMBER

- A Select basic model.
- **B** Select unit and drawer color.

BL	= Black	
LG	= Light Tone	
WG	= Warm Grey	

Select key option.

KA	= Key alike	
KS	= Key standard	
NLC	= No lock core	

INFORMATION

WeightsFigures provided are approximate and reflect packaged product without additional accessories.

Order QuantityMaximum E-Series® Files Order Quantity -10 files



Delivered Pricing	De	livered	Prio	cing
-------------------	----	---------	------	------

\$ 501

\$ 486

\$ 446

SPECIAL SERVICES

Special Carton Marking

With specially marked information

N/C

Shipping
Delivered. Shipped k.d. freight prepaid
f.o.b. Pembroke, Ontario K8A 6X7 factory. Freight class #70.

			MODEL NUM	BER				
	MODEL	WxDxH	Basic Model	Pull Option	Unit Color	Optional Counter- balance Weight	Key Option	Approx. Packaged Weight
	27" File, 2 High	30 x 18 x 27"	S7L/302402D	CLSC				110#
	 Two 12" drawers with FBA folder bars Counterbalance weights are recommended 	36 x 18 x 27"	S7L/362402D	CLSC				120#
	for freestanding units	42 x 18 x 27"	S7L/422402D	CLSC				130#
S7LTU								
	39-1/4" File, 3 High	36 x 18 x 39 ¹ / ₄ "	S7L/363603D	CLSC				150#
	 Three 12" drawers with FBA folder bars Counterbalance weights are recommended 							
	for freestanding units							
S7LTU								
	51-1/2" File, 4 HighFour 12" drawers with FBA folder bars	36 x 18 x 51 ¹ / ₂ "	S7L/364804D	CLSC				200#
	Counterbalance weights are recommended for freestanding units							
S7LTU								
	56-3/32" File, 5 High	30 x 18 x 56 ³ / ₃₂ "	S7L/305255D	CLSC				235#
	 Five 10-1/2" drawers with FBA folder bars Counterbalance weights are recommended 	36 x 18 x 56 ³ / ₃₂ "	S7L/365255D	CLSC				255#
	for freestandig units	42 x 18 x 56 ³ / ₃₂ "	S7L/425255D	CLSC				275#
S7LTU								
					<u> </u>			
			A	B	•	•		

HOW TO ORDER

Indicate the following information on order

- Quantity of each item.
 Model number, including options. See
 "How To Build a Model Number".
- 3. Any special service required.

Note: • The indicates that a choice is required.

 The absence of the indicates that no choice is required.

HOW TO BUILD A MODEL NUMBER

A Select basic model.

B Select pull option. **CLSC** = Classic

• Select unit and drawer color.

= Black BL = Light Tone WG = Warm Grey

Select counterbalance weight.

CBW = With counterbalance **NOCBW** = No counterbalance See pricing column for counterbalance weight upcharge.

Select key option

JUICUL	key option.	
KA	= Key alike	
KS	= Key standard	
NLC	= No lock core	

INFORMATION

Folder Bars

Files are configured for side-to-side media storage.

All dimensions shown include 1/8" allowance for glides in recessed position.

Weights

Figures provided are approximate and reflect packaged product without additional acces-

Order QuantityMaximum Preconfigured Files Order
Quantity - 10 files



▼	
Delivered Pricing	Counterbal ance Weight add to list price
\$ 641	\$ 129
719	129
784	129
701	120
\$ 971	\$ 129
•	
\$ 1255	\$ 101
\$ 1391	\$ 101
1507	101
1626	101

SPECIAL SERVICES

Special Carton Marking

With specially marked information

N/C

Shipping
Delivered. Shipped k.d. freight prepaid
f.o.b. Pembroke, Ontario K8A 6X7 factory. Freight class #70.

			MODEL NUM	BER				
	MODEL	WxDxH	Basic Model	Pull Option	Unit Color	Optional Counter- balance Weight	Key Option	Approx. Packaged Weight
	65-9/32" File, 5 High	36 x 18 x 65 ⁹ / ₃₂ "	S7L/366155D	CLSC				250#
	 One 12" receding door/rollout shelf with 3 plate dividers 	42 x 18 x 65 ⁹ / ₃₂ "	S7L/426155D	CLSC				270#
	 One 1-1/2" tie bar or posting shelf 							
	 DP model replaces 1-1/2" tie bar with a 1- 1/2" posting shelf 							
	 Four 12" drawers with FBA folder bars 							
	 Counterbalance weights are recommended for freestanding units 							
S7LTU S7LTU	to noodanang ama							
			A	B	•			

HOW TO ORDER

Indicate the following information on order

- 1. Quantity of each item.
- Model number, including options. See "How To Build a Model Number".
- 3. Any special service required.

Note: • The indicates that a choice is required.

 The absence of the indicates that no choice is required.

HOW TO BUILD A MODEL NUMBER

- A Select basic model.
- B Select pull option. **CLSC** = Classic
- Select unit and drawer color. BL = Black

= Light Tone WG = Warm Grey

Select counterbalance weight.

CBW = With counterbalance **NOCBW** = No counterbalance See pricing column for counterbalance weight upcharge.

Select key option

KA	= Key alike	
KS	= Key standard	
NLC	= No lock core	

INFORMATION

Folder Bars

Files are configured for side-to-side media storage.

All dimensions shown include 1/8" allowance for glides in recessed position.

Weights

Figures provided are approximate and reflect packaged product without additional acces-

Order QuantityMaximum Preconfigured Files Order
Quantity - 10 files



·	
Delivered Pricing	Counterbal ance Weight add to list price
\$ 1467	\$ 101
1660	101

SPECIAL SERVICES

Special Carton Marking

With specially marked information

N/C

Shipping
Delivered. Shipped k.d. freight prepaid
f.o.b. Pembroke, Ontario K8A 6X7 factory. Freight class #70.

Preconfigured Multimedia Storage 700 Series® Cupboard/Lateral

			MODEL NUM	BER				
	MODEL	W x D x H	Basic Model	Pull Option	Unit Color	Optional Counter- balance Weight	Key Option	Approx. Packaged Weight
	71-13/32" File • One 30" hinged door insert with one blank	36 x 18 x 71 ¹³ / ₃₂ "	S7L/366755M	CLSC				280#
	shelf One 1-1/2" locking tie bar shelf Three 12" drawers with FBA folder bars for side-to-side filing Cabinet supplied with two locks; one lock controls hinged doors, other lock controls							
	drawersCounterbalance weights are recommended for freestanding units							
S7LTU								
			A	B	•			

HOW TO ORDER

Indicate the following information on order

- 1. Quantity of each item.
- 2. Model number, including options. See "How To Build a Model Number".
- 3. Any special service required.

Note: • The indicates that a choice is

 The absence of the indicates that no choice is required.

HOW TO BUILD A MODEL NUMBER

- A Select basic model.
- B Select pull option. **CLSC** = Classic
- Select unit and drawer color.

DL	= DIACK
LG	= Light Tone
WG	= Warm Grey

Select counterbalance weight.

CBW = With counterbalance **NOCBW** = No counterbalance See pricing column for counterbalance weight upcharge.

Select key option.

KA	= Key alike	
KS	= Key standard	
NLC	= No lock core	

INFORMATION

Folder Bars

Files are configured for side-to-side media storage.

All dimensions shown include 1/8" allowance for glides in recessed position.

Figures provided are approximate and reflect packaged product without additional acces-

Order Quantity

Maximum Preconfigured Files Order Quantity - 10 files



Preconfigured Multimedia Storage 700 Series® Cupboard/Lateral

Delivered Pricing	Counterbal ance Weight add to list price
\$ 1626	\$ 101

SPECIAL SERVICES

Special Carton Marking

With specially marked information

Shipping
Delivered. Shipped k.d. freight prepaid
f.o.b. Pembroke, Ontario K8A 6X7 factory. Freight class #70.

Bookcases 700 Series® 15" Deep

'					
			MODEL NUM	BER	
	MODEL	WxD	Basic Model	Unit Color	
	28-17/32" High • One adjustable shelf	36 x 15"	S7B/3625515		55#
CIBKU					
	54-9/16" High • Three adjustable shelves	36 x 15"	S7B/3651015		90#
	Tilloo adjustable sileivos				
CIBKU					
			A	lacksquare	

HOW TO ORDER

Indicate the following information on order

- form:
 1. Quantity of each item.
 2. Model number, including options. See "How To Build a Model Number".
 3. Any special service required.

Note: • The indicates that a choice is required.

•The absence of the indicates that no choice is required.

HOW TO BUILD A MODEL NUMBER

A Select basic model.

B Select unit color.

BL	= Black
LG	= Light Tone
WG	= Warm Grey

INFORMATION

HeightAll dimensions shown include 1/4" allowance for glides in recessed position.

WeightsFigures provided are approximate and reflect packaged product without additional acces-

Order QuantityMaximum 700 Series® Order Quantity - 10 files



Bookcases 700 Series® 15" Deep

Delivered Pricing

\$ 432

\$ 629

SPECIAL SERVICES

Special Carton Marking

With specially marked information

N/C

Shipping
Delivered. Shipped k.d. freight prepaid
f.o.b. Pembroke, Ontario K8A 6X7 factory. Freight class #70.

Vertical Files 700 Series® Letter/Legal Size Documents

				MODEL NUMB	гр		
			INIODEE NOMBER				
	MODEL	Accessories Included	W x D	Basic Model	Unit Color	Key Option	Approx. Packaged Weight
	25-3/4" File, 2 High-Letter Size • Two 11" drawers with either folder bars or	Folder bars	15 x 27 ⁵ / ₈ "	S7V/15302DFB			110#
	 Iwo 11" drawers with either folder bars or compressor follower in each drawer 						
S7VTU							
	48" File, 4 High-Letter Size	Folder bars	15 x 27 ⁵ / ₈ "	S7V/15304DFB			190#
	 Four 11" drawers with either folder bars or compressor follower in each drawer 						
S7VTU							
	 25-3/4" File, 2 High-Legal Size Two 11" drawers with either folder bars or compressor follower in each drawer 	Folder bars	18 x 27 ⁵ / ₈ "	S7V/18302DFB			115#
S7VTU							
	48" File, 4 High-Legal Size • Four 11" drawers with either folder bars or	Folder bars	18 x 27 ⁵ / ₈ "	S7V/18304DFB			210#
	compressor follower in each drawer						
S7VTU							
				A	\mathbf{B}	•	
				-	_	-	

HOW TO ORDER

Indicate the following information on order

- 1 Quantity of each item.
 2 Model number, including options. See "How To Build a Model Number".
 3 Any special service required.

Note: •The indicates that a choice is required.

• The absence of the indicates that no choice is required.

HOW TO BUILD A MODEL NUMBER

A Select basic model.

B Select unit and drawer color.

= Black LG = Light Tone WG = Warm Grey

Select key option

Select i	кеу орион.	
KA	= Key alike	
KS	= Key standard	
NI C	= No lock core	

INFORMATION

HeightAll dimensions shown include 1/4" allowance for glides in recessed position.

WeightsFigures provided are approximate and reflect packaged product without additional acces-

Order Quantity

Maximum 700 Series® Order Quantity - 10



Vertical Files 700 Series® Letter/Legal Size Documents

Delivered Pricing
\$ 571
\$ 941
\$ 571
\$ 941

SPECIAL SERVICES

Special Carton Marking

With specially marked information

N/C

Shipping
Delivered. Shipped k.d. freight prepaid
f.o.b. Pembroke, Ontario K8A 6X7 factory. Freight class #70.

Vertical File Accessories

				MODEL NUMBER	
	MODEL	Features	WxDxH	Basic Model	Approx. Packaged Weight
	Compressor	Fits any letter size drawer	15 x 1 x 7"	S7V/15CF	5#
	 Includes parts required for one 18" wide drawer 	Fits any legal size drawer	18 x 1 x 7"	S7V/18CF	5#
7	Black finish only				
VTACU					
VIACU					
				1	

HOW TO ORDER

Indicate the following information on order

- 1. Quantity of each item.
 2. Model number, including options. See
 "How To Build a Model Number".
 3. Any special service required.

Note: • The indicates that a choice is

•The absence of the indicates that no choice is required.

HOW TO BUILD A MODEL NUMBER

A Select basic model.

INFORMATION

Order QuantityMaximum 700 Series® Order Quantity - 10 files

Vertical File Accessories



Delivered Pricing

\$ 21

21

SPECIAL SERVICES

Special Carton Marking

With specially marked information

N/C

Shipping
Delivered. Shipped k.d. freight prepaid
f.o.b. Pembroke, Ontario K8A 6X7 factory. Freight class #70.

Pedestals - Mobile and Freestanding

				MODEL NUMBI	R				
	MODEL	Features	WxDxH	Basic Model	Pull Option	Unit Color	Optional Counter- balance Weight	Key Option	
	Pedestal - BF	Mobile	15 x 17 ⁵ / ₈ x 21 ³ / ₄ "	S7P/1520MBF	CLSC				
	 One 6" box drawer; one 12" file drawer with hanging folder partition 								
	 5th wheel in lieu of counterbalance weight 								
	• Only use 21-5/8" D peds with 30" D desks								
7PDU									
	Pedestal - PBFOne 3" pencil drawer; one 6" box drawer;	Freestanding	15 x 17 ⁵ / ₈ x 22 ³ / ₈ "	S7P/1520FPBF	CLSC				
	one 12" file drawer; one 6 box drawer; one 12" file drawer with hanging folder		15 x 21 ⁵ / ₈ x 22 ³ / ₈ "	S7P/1524FPBF	CLSC				
	partition • Mobile units include 5th wheel in lieu of	Mobile	15 x 21 ⁵ / ₈ x 24 ¹¹ / ₁₆ "	S7P/1524MPBF	CLSC				
	counterbalance weight								
7PDU Ö	 Counterbalance is recommended in free- standing pedestals 								
	 Only use 21-5/8" D peds with 30" D desks 								
		Erocetanding	15 x 17 ⁵ / ₈ x 25 ⁵ / ₁₆ "	S7P/1520FFF	CLSC				
	Pedestal - FF • Two 12" file drawers with hanging folder	Mobile	$15 \times 17^{7/8} \times 23^{7/16}$ $15 \times 17^{5/8} \times 27^{5/8}$	S7P/1520MFF	CLSC				
	partitions	Freestanding		S7P/1524FFF	CLSC				
	 Counterbalance weight: included in mobile unit; recommended in freestanding 	Mobile	15 x 21 ⁵ / ₈ x 27 ⁵ / ₈ "	S7P/1524MFF	CLSC				
	pedestals	WIODIIG	10 / 21 /8 / 21 /8	071 / 132 HWI 1	OLGO				
7PDU	• Only use 21-5/8" D peds with 30" D desks								
	Pedestal - BBF	Freestanding	15 x 17 ⁵ / ₈ x 25 ⁵ / ₁₆ "	S7P/1520FBBF	CLSC				
	 Two 6" box drawers; one 12" file drawer 	Mobile	15 x 17 ⁵ / ₈ x 27 ⁵ / ₈ "	S7P/1520MBBF	CLSC				
	with hanging folder partitionCounterbalance weight: included in mobile	Freestanding	15 x 21 ⁵ / ₈ x 25 ⁵ / ₁₆ "	S7P/1524FBBF	CLSC				
	unit; recommended in freestanding pedestals	Mobile	15 x 21 ⁵ / ₈ x 27 ⁵ / ₈ "	S7P/1524MBBF	CLSC				
S7PDU	 Only use 21-5/8" D peds with 30" D desks 								
				A	B	•		A	

HOW TO ORDER

Indicate the following information on order

- 1. Quantity of each item.
- 2. Model number, including options. See "How To Build a Model Number".
- 3. Any special service required.

Note: • The indicates that a choice is

 The absence of the indicates that no choice is required.

HOW TO BUILD A MODEL NUMBER

A Select basic model.

B Select pull option. **CLSC** = Classic

Select unit and drawer color.

= Black BL = Light Tone WG = Warm Grey

Select counterbalance weight.

CBW = With counterbalance **NOCBW** = No counterbalance See pricing column for counterbalance weight upcharge.

Select key option.

KA	= Key alike	
KS	= Key standard	
NLC	= No lock core	

INFORMATION

Height

All freestanding pedestals include 1/4" allowance for glides in recessed position. Mobile pedestals include 2-5/16" allowance

Weights

Figures provided are approximate and reflect packaged product without additional acces-

Order QuantityMaximum 700 Series® Order Quantity - 10



Pedestals - Mobile and Freestanding

—		
Approx. Packaged Weight	Delivered Pricing	Counterbal ance Weight add to list price
79#	\$ 543	N/A
53#	\$ 571	\$ 134
55#	602	116
90#	649	N/A
55#	\$ 521	\$ 134
93#	576	N/A
55#	548	116
90#	600	N/A
57#	\$ 548	\$ 134
93#	629	N/A
60#	576	116
95#	663	N/A

SPECIAL SERVICES

Special Carton Marking

With specially marked information

Shipping
Delivered. Shipped k.d. freight prepaid
f.o.b. Pembroke, Ontario K8A 6X7 factory. Freight class #70.

Pedestals - Hanging

				MODEL NUMB	ER			
	MODEL	Features	WxDxH	Basic Model	Pull Option	Unit Color	Key Option	Approx. Packaged Weight
	Pedestal - PBF One 3" pencil drawer One 6" box drawer One 12" file drawer with hanging folder	Hanging	15 x 21 ⁵ / ₈ x 22 ¹ / ₈ "	S7P/1524HPBF	CLSC			80#
S7PDU	partition							
	Pedestal - FF • Two 12" file drawers with hanging folder partition	Hanging	15 x 21 ⁵ / ₈ x 25 ¹ / ₁₆ "	S7P/1524HFF	CLSC			75#
S7PDU								
	Pedestal - BBF Two 6" box drawers One 12" filde drawer with hanging folder	Hanging	15 x 21 ⁵ / ₈ x 25 ¹ / ₁₆ "	S7P/1524HBBF	CLSC			75#
	partition							
S7PDU								
				A	B	•	•	1

HOW TO ORDER

Indicate the following information on order

- 1 Quantity of each item.
 2 Model number, including options. See "How To Build a Model Number".
 3 Any special service required.

Note: • The indicates that a choice is required.

• The absence of the indicates that no choice is required.

HOW TO BUILD A MODEL NUMBER

A Select basic model.

B Select pull option. **CLSC** = Classic

Select unit and drawer color.

= Black BL = Light Tone WG = Warm Grey

Select key option.

KA	= Key alike
KS	= Key standard
NLC	= No lock core

INFORMATION

HeightAll dimensions shown include 1/4" allowance for glides in recessed position.

WeightsFigures provided are approximate and reflect packaged product without additional acces-

Order Quantity

Maximum 700 Series® Order Quantity - 10



Pedestals - Hanging 700 Series®

Delivered Pricing
\$ 589
\$ 536
\$ 601

SPECIAL SERVICES

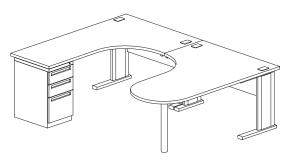
Special Carton Marking

With specially marked information

N/C

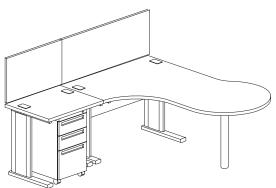
Shipping
Delivered. Shipped k.d. freight prepaid
f.o.b. Pembroke, Ontario K8A 6X7 factory. Freight class #70.

WorkZone® Typicals



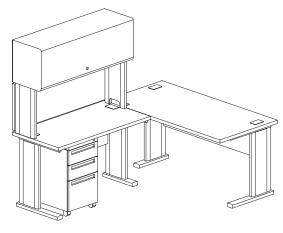
- · WorkZone Basic Piano Peninsula Worksurface 24x48x72, 29" high
- WorkZone Basic Square Shoe Worksurface 24x48x72, 29" high
- 700 Series Mobile Pedestal 15x21-5/8x27-5/8" Box/Box/File

Model No.	Price
WZPP244872	\$1028
WZSS244872	\$1028
S7P/1524MBBF	\$663
Total Price	\$2719



- WorkZone Basic Worksurface 24x30", 29" high
 WorkZone Basic P Shaped Peninsula Worksurface 24 x 48 x 72, 29" high
 WorkZone Overhead Privacy Screen 30x19"
 WorkZone Overhead Privacy Screen 48x19"
 700 Series Mobile Pedestal 15x21-5/8x27-5/8" Box/Box/File

Model No.	Price
WBW2430	\$483
WZPT244872	\$1087
WZOP30	\$305
WZOP48	\$376
S7P/1524MBBF	\$663
Total Price	\$2914



- WorkZone Basic Worksurface 24x48", 29" high
 WorkZone Basic Worksurface 30x60", 29" high
 WorkZone Universal Overhead Cabinet w/Fabric Door, 48x16-1/2x14-1/2"
- WorkZone Overhead Privacy Screen 48 x 19"
- WorkZone Universal Tasklight Cabinet, 44"
- 700 Series Mobile Pedestal 15x21-5/8x27-5/8" Box/Box/File

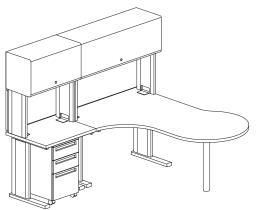
Model No.	Price
WBW2448	\$539
WBW3060	\$588
WZUF48U	\$763
WZOP48	\$376
UTLN48	\$139
S7P/1524MBBF	\$663
Total Price	\$3068

^{**}Note: The above List Prices reflect a Flat Vinyl T-Edge on all worksurfaces (BN edge option) and no horizontal Wire Management Trough (NW wire management option). These WorkZone typicals are also available with a 74P PVC Edge on all worksurfaces (74P edge option) and/or with a horizontal Wire Management Trough (WW wire management option) at a different List Price.

^{*}Ordering Note: When ordering any of the above typcials you must speficy the complete model number and options as indicated on the following pages.

WorkZone® Typicals

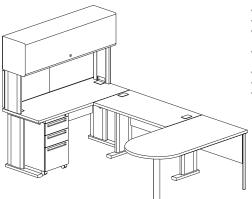




- WorkZone Basic Worksurface 24x30", 29" high
 WorkZone Basic P Shaped Peninsula Worksurface
- 24 x 48 x 72, 29" high
- WorkZone Universal Overhead Cabinet w/Fabric
- WorkZone Universal Overhead Cabinet W/Fabric Door, 30x16-1/2x14-1/2"
 WorkZone Universal Overhead Cabinet W/Fabric Door, 48x16-1/2x14-1/2"
 WorkZone Overhead Privacy Screen 30x19"
 WorkZone Overhead Privacy Screen 48x19"
 WorkZone Universal Tasklight Cabinet, 26"
 WorkZone Universal Tasklight Cabinet, 44"
 700 Cario Mahila Datable 15x11.5 (4):675-5 (4)

- 700 Series Mobile Pedestal 15x21-5/8x27-5/8"
- Box/Box/File

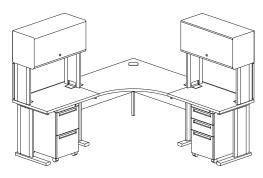
Model No.	Price
WBW2430	\$483
WZPT244872	\$1087
WZUF30U	\$706
WZUF48U	\$763
WZOP30	\$305
WZOP48	\$376
UTLN30	\$126
UTLN48	\$139
S7P/1524MBBF	\$663
Total Price	\$4648



- WorkZone Basic Worksurface 24x48", 29" high
 WorkZone Basic Worksurface 24x60", 29" high
- WorkZone Transitional Peninsula Side Mount
- WorkZone Transitional Perimisura Side Mount
 WorkZone Universal Overhead Cabinet w/ Fabric
 Door, 60x16-1/2x14-1/2"
 WorkZone Overhead Privacy Screen 60 x 19"
 WorkZone Universal Tasklight Cabinet, 56"
 700 Series Mobile Pedestal 15x21-5/8x27-5/8"
 Ray/Ray/File

- Box/Box/File

Model No.	Price
WBW2448	\$539
WBW2460	\$577
WPW3060S	\$515
WZUF60U	\$891
WZOP60	\$555
UTLN60	\$149
S7P/1524MBBF	\$663
Total Price	\$3889



- WorkZone Basic Worksurface 24x36", 29" high ... transition left
- WorkZone Basic Worksurface 24x36", 29" high ... transition right
 WorkZone Stand Alone Corner Curvilinear
- Worksurface 24x42x42x24", 29" high
- WorkZone Universal Overhead Cabinet w/ Fabric Door, 36x16-1/2x14-1/2"
- WorkZone Universal Overhead Cabinet w/ Fabric Door, 36x16-1/2x14-1/2"
- WorkZone Overhead Privacy Screen 36x19"
- WorkZone Overhead Privacy Screen 36x19"
- WorkZone Universal Tasklight Cabinet, 32" WorkZone Universal Tasklight Cabinet, 32" 700 Series Mobile Pedestal 15x21-5/8x27-5/8"
- Box/Box/File
- 700 Series Mobile Pedestal 15x21-5/8x27-5/8"

Model No.	Price
WBW2436/TL	\$501
WBW2436/TR	\$501
WCCT244224	\$767
WZUF36U	\$727
WZUF36U	\$727
WZOP36	\$322
WZOP36	\$322
UTLN36	\$127
UTLN36	\$127
S7P/1524MBBF	\$663
S7P/1524MFF	\$600
Total Price	\$5384

**Note: The above List Prices reflect a Flat Vinyl T-Edge on all worksurfaces (BN edge option) and no horizontal Wire Management Trough (NW wire management option). These WorkZone typicals are also available with a 74P Edge on all worksurfaces (74P edge option) and/or with a horizontal Wire Management Trough (WW wire management option) at a different List Price.

File/File

*Ordering Note: When ordering any of the above typicals you must speficy the complete model number and options as indicated on the following pages.

														Т
		MODEL NUMBER												
	D x W-LEFT x W-RIGHT x D	Basic	Edge	Height	M/M/ov	Frame	Trans.	Leg	Worksurface	Trim Color	Page	Laminate Color	Edge Color	
	W-KIGHT X D	Model	Style	Height	WWay	Style	Legs	Style	Grommet	Color	Base	COIOI	COIOI	
	24 x 30"	WBW2430		9				S						
	24 x 36"	WBW2436		9				S						
	24 x 48"	WBW2448		9				S						
	24 x 60"	WBW2460		9				S						
WBW	30 x 48"	WBW3048		9				S						
Basic Worksurface	30 x 60"	WBW3060		9				S						
 Adjustable glides or casters 														
	24 x 42 x 42 x 24"	WCC244224		9				S						
" " " " " " " " " " " " " " " " " " "														
WOO														
WCS Stand Alone Corner Curvilinear														
Worksurface														
Front edge is curved Adjustable alidas														
Adjustable glidesCorner support leg is 7/8" sq. tubular														
steel														
 Not available with both (TB) transitional legs 														
 Includes one grommet in back corner 														
		A	B	•		(2)		G	•		•	•		
			9	•	9	9	•	-	•		•	•	•	

HOW TO ORDER

Indicate the following information on order

- 1. Quantity of each item.
- 2. Model number, including options. See "How To Build a Model Number".
- 3. Any special service required.

Note: • The indicates that a choice is required.

 The absence of the indicates that no choice is required.

HOW TO BUILD A MODEL NUMBER

- A Select basic model.
- B Select edge style.

= Flat Vinyl T-edge 74P = 74P edge

Select height.

= 29" Height

Select horizontal wire management

Add upcharge to unit price for WW option.

= No Wire Management Trough = Wire Management Trough WW

Select frame style. Add upcharge to unit price for WF option.

= w/ Beam = w/ Modesty Panel Select location and type of leg.

= Tran Leg (Both) = Tran Leg (Left) TR = Tran Leg (Right)

= Standard Legs

Note: If ordering Basic Worksurface as a freestanding unit, or if only one side connects to a transitional worksurface, the "TB" option for both transitional legs is not available.

6 Select leg style

= Streamline

Select grommet option

Grommets are required for overhead cab-

= No worksurface grommets = Yes worksurface grommets

Select trim color for painted surfaces

= Black = Light Tone = Warm Grey

Trim color selection includes paint and leg insert/wire management (plastic component) colors.

Select base option.

= With Glides - Standard = With Casters; add \$40

No Select laminate surface.

= Cherry Storm
= Grey
= Kensington Maple
= Misted Zephyr
= Shadow Zephyr
= Silicon evolv

D	Select (edge color.									
	EBL	= Black	Ī								
	ELG	= Light Tone	Ī								
	EWG = Warm Grey										
	Color selection will also apply to the										



Approx. Packaged Weight	Flat Vinyl T-Edge (BN)	74P Edge (74P)	Wireway add to list price	Full Modesty Panel add to list price
69#	\$ 483	\$ 507	\$ 28	\$ 37
76#	501	525	30	45
89#	539	568	39	61
102#	577	606	51	74
100#	549	575	39	61
113#	588	617	51	74
96#	\$ 767	\$ 804	\$ 69	\$ 106

INFORMATION

Order QuantityMaximum WorkZone® Order Quantity - 5 worksurfaces

SPECIAL SERVICES

Special Carton Marking

With specially marked information

N/C

Shipping
Delivered. Shipped k.d. freight prepaid f.o.b. Manitowoc, Wisconsin 54220 factory. Freight class #70.

Basic

		I							_					1
		MODEL NUM	BER											
	DxWxL	Basic Model	Edge Style	Dir.	Height	WWay	Frame Style	Trans. Legs	Leg Style	Worksurface Grommet	Trim Color	Laminate Color	Edge Color	
	24 x 48 x 72"	WZPT244872			9				S					
WZW														
P" Shaped Peninsula Worksurface Long surface is supported by 3" diameter metal support leg with														
adjustable glide Connects to either 24" or 30" work- surface														
Adjustable glidesAvailable with 29" height only														
	24 x 48 x 72"	WZPP244872			9				S					
	ZTX IO XTZ	WZITZTIOTZ			3									
WZW U														
Piano Peninsula Worksurface														
 Long surface is supported by 3" 														
diameter metal support leg with adjustable glide														
 Connects to either 24" or 30" work- surface 														
 Adjustable glides 														
 Available with 29" height only 														
		A	B	•				G	•	•	•	•		

HOW TO ORDER

Indicate the following information on order form:

- 1. Quantity of each item.
- Quantity of each item.
 Model number, including options. See "How To Build a Model Number".
- 3. Any special service required.

Note: • The indicates that a choice is required.

• The absence of the choice is required.

HOW TO BUILD A MODEL NUMBER

- A Select basic model.
- B Select edge style.

BN = Flat Vinyl T-edge 74P = 74P edge

Select surface direction.

 $\frac{L}{R}$ = Left = Right

Direction is determined by the side of the worksurface that has the 3" diameter leg. Calculate side based on user's normal seated position.

Select height.

9 = 29" Height

Select horizontal wire management trough.
Add upcharge to unit price for WW option.

- NW = No Wire Management Trough
 WW = Wire Management Trough
- Select frame style.

 Add upcharge to unit price for WF option.

WB = w/ Beam
WM = w/ Modesty Panel

(G) Select location and type of leg.

 TB
 = Tran Leg (Both)

 TL
 = Tran Leg (Left)

 TR
 = Tran Leg (Right)

 TS
 = Standard Legs

Note: If ordering Basic Worksurface as a freestanding unit, or if only one side connects to a transitional worksurface, the "TB" option for both transitional legs is not available.

Select leg style

S = Streamline

Select grommet option
 Grommets are required for overhead cabinet

OGN = No worksurface grommets
OGY = Yes worksurface grommets

Select trim color for painted surfaces.

BL = Black
LG = Light Tone
WG = Warm Grey
Trim color selection includes paint and

Trim color selection includes paint and leg insert/wire management (plastic component) colors.

Select laminate surface.

v	001001	iaiiiiiato suriaco.	
	LCX	= Cherry Storm	
	LGE	= Grey	
	LKM	= Kensington Maple	
	LMR	= Misted Zephyr	
	LSR	= Shadow Zephyr	Ī
	LSV	= Silicon evolv	Ī

144#

\$ 1028

WorkZone® Worksurfaces

\$ 39

Approx. Packaged Weight	Flat Vinyl T-Edge (BN)	74P Edge (74P)		Wirev add to price	o list	Full Mode Panel add to price	o list
146#	\$ 1087	\$ 1142		\$	39	\$	61

Select edge color.

EBL = Black

ELG = Light Tone EWG = Warm Grey

Color selection will also apply to the grommet color.

INFORMATION

\$ 1078

Order QuantityMaximum WorkZone® Order Quantity - 5
worksurfaces

SPECIAL SERVICES

Special Carton Marking

With specially marked information

N/C

Shipping
Delivered. Shipped k.d. freight prepaid f.o.b. Manitowoc, Wisconsin 54220 factory. Freight class #70.

Basic

		MODEL NUM	BER											
		D	Edu				F	T		Madamia	T.C.	Laurente	E.L.	
	DxWxL	Basic Model	Edge Style	Dir.	Height	WWay	Frame Style	Trans. Legs	Leg Style	Worksurface Grommet	Trim Color	Laminate Color	Edge Color	
	24 x 48 x 72"	WZSS244872	,		9	,			S					
	24 / 40 / 12	WZ33Z4401Z			9				3					
WZW														
Square Shoe Worksurface Long surface is supported by 3"														
diameter metal support leg with adjustable glide														
 adjustable glide Connects to either 24" or 30" work- 														
surface														
Adjustable glides Avgilable in 20" beight apply														
Available in 29" height only														
		A	B	U	U			G	•	•	•	(K)		

HOW TO ORDER

Indicate the following information on order form:

- 1. Quantity of each item.
- Model number, including options. See
 "How To Build a Model Number".
- 3. Any special service required.

Note: • The indicates that a choice is required.

•The absence of the choice is required.

HOW TO BUILD A MODEL NUMBER

- A Select basic model.
- B Select edge style.

BN = Flat Vinyl T-edge 74P = 74P edge

Select surface direction.

L = Left
R = Right

Direction is determined by the side of the worksurface that has the 3" diameter leg. Calculate side based on user's normal seated position.

Select height.

9 = 29" Height

Select horizontal wire management trough.
Add upcharge to unit price for WW option.

- NW = No Wire Management Trough
 WW = Wire Management Trough
- Select frame style.

 Add upcharge to unit price for WF option.

WB = w/ Beam
WM = w/ Modesty Panel

6 Select location and type of leg.

TB = Tran Leg (Both)
TL = Tran Leg (Left)
TR = Tran Leg (Right)
TS = Standard Legs
Natural Fractions Project Marketing Projections Project Marketing Project

Note: If ordering Basic Worksurface as a freestanding unit, or if only one side connects to a transitional worksurface, the "TB" option for both transitional legs is not available.

Select leg style

S = Streamline

 Select grommet option Grommets are required for overhead cabinet

OGN = No worksurface grommets
OGY = Yes worksurface grommets

Select trim color for painted surfaces.

BL = Black
LG = Light Tone
WG = Warm Grey

Trim color selection includes paint and leg insert/wire management (plastic component) colors.

Select laminate surface.

•	OUIUUL	idiffiliato suridoo.	
	LCX	= Cherry Storm	
	LGE	= Grey	
	LKM	= Kensington Maple	
	LMR	= Misted Zephyr	
	LSR	= Shadow Zephyr	
	LSV	= Silicon evolv	Ī



*				
				Full Modesty
Approx.			Wireway	Panel
Packaged	Flat Vinyl T-Edge	74P Edge	add to list	add to list
Weight	(BN)	(74P)	price	price
145#	\$ 1028	\$ 1078	\$ 39	\$ 61

Select edge color.

EBL = Black ELG = Light Tone EWG = Warm Grey

Color selection will also apply to the grommet color.

INFORMATION

Order QuantityMaximum WorkZone® Order Quantity - 5
worksurfaces

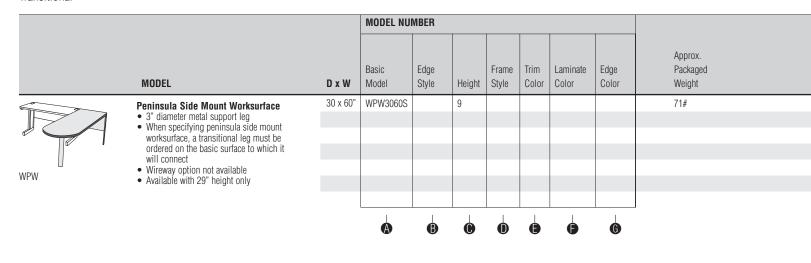
SPECIAL SERVICES

Special Carton Marking

With specially marked information

N/C

Shipping
Delivered. Shipped k.d. freight prepaid f.o.b. Manitowoc, Wisconsin 54220 factory. Freight class #70.



HOW TO ORDER

Indicate the following information on order

- 1. Quantity of each item.
- 2. Model number, including options. See "How To Build a Model Number".
- 3. Any special service required.

 The absence of the indicates that no choice is required.

Note: • The indicates that a choice is

required.

HOW TO BUILD A MODEL NUMBER

- A Select basic model.
- B Select edge style.

BN = Flat Vinyl T-edge 74P = 74P edge

Select height.

= 29" Height

 Select frame style. Add upcharge to unit price for WF

option. **WB** = w/ Beam = w/ Modesty Panel

Select trim color for painted surfaces.

BL = Black

= Light Tone WG = Warm Grey Select laminate surface.

LCX = Cherry Storm LGE = Grey LKM = Kensington Maple LMR = Misted Zephyr LSR = Shadow Zephyr = Silicon evolv

Select edge color.

EBL = Black = Light Tone **EWG** = Warm Grey

INFORMATION

Order Quantity

Maximum WorkZone® Order Quantity - 5 worksurfaces

WorkZone® Worksurfaces Transitional

			Full
Y			Modesty
			Panel
Flat Vi	'inyl T-Edge	74P Edge	add to list
(BN)		(74P)	price
\$ 5	515	\$ 540	\$ 37

SPECIAL SERVICES

Special Carton Marking

With specially marked information

N/C

Shipping
Delivered. Shipped k.d. freight prepaid
f.o.b. Manitowoc, Wisconsin 54220 factory. Freight class #70.

WorkZone® Components Privacy Screens

				MODEL N	IUMBE	3	
	MODEL	Features	WxH	Basic Model	Trim Color	Fabric Color	Approx. Packaged Weight
	Overhead Privacy Screen	Overhead Cabinets	30 x 19"	WZOP30			15#
	 For use on WZUŚ, WZUL, WZUF, and WUSS overheads only; not for use on 	Overhead Cabinets	36 x 19"	WZOP36			17#
	Balance® overheads (BLCS, BLCL and	Overhead Cabinets	48 x 19"	WZOP48			21#
	BLCF) 1" thick screen upholstered with tackable	Overhead Cabinets	60 x 19"	WZOP60			30#
WZOP	fabric						
	Painted steel mounting bracketsAvailable on rectangular worksurfaces only						
	 60" screen consists of two 30" screens 						
	with middle support and 72" screen con- sists of two 36" screens with middle sup-						
	port						
	Overhead privacy screen attaches to work- surface and overhead and mounts flush						
	with overhead						
	 Overhead privacy screen available only on fixed height units 						
	nixed neight units						
				A	lacksquare	•	

HOW TO ORDER

Indicate the following information on order

- 10 III.

 1. Quantity of each item.

 2. Model number, including options. See "How To Build a Model Number".

 3. Any special service required.

Note: •The indicates that a choice is

• The absence of the indicates that no choice is required.

HOW TO BUILD A MODEL NUMBER

- A Select basic model.
- B Select trim color. = Black
 - LG = Light Tone WG = Warm Grey
- Select quick ship fabric options. Refer to Vertical Fabric Pricing

Addendu	IIII.
N1638	= Stone
N1639	= Mineral
N1642	= Butterscotch
N1644	= Granite
N1648	= Green Tea

INFORMATION

Order QuantityMaximum WorkZone® Order Quantity - 5
privacy screens



WorkZone® Components Privacy Screens

Delivered Pricing Fabric Grade 1
\$ 305
322
376
555

SPECIAL SERVICES

Special Carton Marking

With specially marked information

Shipping
Delivered. Shipped k.d. freight prepaid
f.o.b. Manitowoc, Wisconsin 54220 factory. Freight class #70.

WorkZone® Components Universal Overhead Storage

		MODEL	NUMBER						
		Basic		Overhead	Stanchion	Trim	Fabric	Key	
MODEL	WxHxD	Model	Assembly	Туре	Туре	Color	Color	Option	
Universal Overhead Cabinet with Fabric	30 x 16 ¹ / ₂ x 14 ¹ / ₂ "	WZUF30	U	0S	US				
Door • The KI Universal Overhead allows users the	36 x 16 ¹ / ₂ x 14 ¹ / ₂ "	WZUF36			US				
option to interchange from a WorkZone®	48 x 16 ¹ / ₂ x 14 ¹ / ₂ "	WZUF48			US				
desk mount solution to a KI office panel system	60 x 16 ¹ / ₂ x 14 ¹ / ₂ "	WZUF60	U	0S	US				
walle Steel end panels, bottom and top shelf with									
powder-coated finish • Fabric-covered door									
 Double bit lock is included with key alike 									
option • End panel bracket design prevents acciden-									
tal dislogging of components									
 Shelf depth is 13-1/4" Door stores recessed with handle exposed 									
66" overhead has one 30" door and one									
36" door with a support offset 6" from the center of the worksurface									
• 72" overhead has 36" doors and middle									
support upright									
 For use with fixed height worksurfaces Concealed vertical wire management 									
 Secured to steel legs by concealed mount- 									
ing brackets • Accepts shelf divider									
 Cannot be mounted on tables with casters 									
 66" and 72" wide overhead are not available on WorkZone® frames with beams. 									
OCR-OCL									
• OCR = Overhead right OCL = Overhead left									
OCR OCL									
		A	B	•		(2)		G	
		-	•	•	_	-	•	_	

HOW TO ORDER

Indicate the following information on order

- 1. Quantity of each item.
- Model number, including options. See "How To Build a Model Number".
- 3. Any special service required.

Note: • The indicates that a choice is required.

 The absence of the indicates that no choice is required.

HOW TO BUILD A MODEL NUMBER

- A Select basic model.
- B Select assembly option.

= Unassembled

Select overhead type

OCL = Corner Overhead Left **OCR** = Corner Overhead Right **OS** = Overhead Standard

Select stanchion type

= Upright streamlined

Select trim color for painted surfaces.

BL = Black

= Light Tone

= Warm Grey WG Trim color selection includes paint and upright insert (plastic component) colors. Select quick ship fabric options. Refer to Vertical Fabric Pricing

Addendum **N1638** = Stone N1639 = Mineral N1642 = Butterscotch

N1644 = Granite N1648 = Green Tea

6 Select key option.

KA = Key Alike = Key Standard KS NLC = No Lock Core

INFORMATION

Order QuantityMaximum WorkZone® Order Quantity - 5 overheads



WorkZone® Components Universal Overhead Storage

Approx. Packaged Weight	Delivered Pricing Fabric Grade 1
73#	\$ 706
81#	727
99#	763
116#	891

SPECIAL SERVICES

Special Carton Marking

With specially marked information

N/C

Shipping
Delivered. Shipped k.d. freight prepaid
f.o.b. Manitowoc, Wisconsin 54220 factory. Freight class #70.

WorkZone® Components Universal Tasklights

				MODEL N	JMBER	R
	MODEL	Features	w	Basic Model	Trim Color	Approx. Packaged Weight
	Magnetic Ballast, Normal Power Factor			UTLN30		10#
	Task Light ■ For use with WZUS, WZUF, WZUL and	Cabinet Width 36"	32"	UTLN36		12#
	WUSS cabinets	Cabinet Width 48"	44"	UTLN48		14#
<i>∆</i> HRDPT	 Task light mounts flush with shelves and overhead cabinets 	Cabinet Width 60"	56"	UTLN60		16#
TIIIDI I	Magnetic high-power factor ballast with					
	rapid start cool white lamp					
	 UL listed Includes 9' cord 					
	Cords can be routed down overhead					
	uprights					
				A	B	_

HOW TO ORDER

Indicate the following information on order

- form:
 1. Quantity of each item.
 2. Model number, including options. See "How To Build a Model Number".
 3. Any special service required.

Note: • The indicates that a choice is

•The absence of the indicates that no choice is required.

HOW TO BUILD A MODEL NUMBER

A Select basic model.

B Select trim color.

BL	= Black	
LG	= Light Tone	
WG	= Warm Grey	
	LG	LG = Light Tone

INFORMATION

Order Quantity Maximum WorkZone® Order Quantity - 5 tasklights



WorkZone® Components Universal Tasklights

Delivered Pricing

\$ 126

127

139

149

SPECIAL SERVICES

Special Carton Marking

With specially marked information

N/C

Shipping
Delivered. Shipped k.d. freight prepaid
f.o.b. Manitowoc, Wisconsin 54220 factory. Freight class #70.

Adjustable WorkZone® Worksurfaces

			MODEL NU	IMBER						
	MODEL	D x W	Basic Model	Edge Style	WWay	Modesty Panel	Trim Color	Base	Laminate Color	Approx. Packaged Weight
· 5	Single Surfaces	24 x 48"	AWS2448			WM				121#
	 Solid core top with high pressure laminate surface 	24 x 60"	AWS2460			WM				134#
	 Flat T-edge, 74P edge 	30 x 48"	AWS3048			WM				133#
	Left and right adjustment control locationPowder-coated finish on legs	30 x 60"	AWS3060			WM				154#
	 Scuff plates cover legs 									
AWS	Adjustable glides23-34" height adjustment									
	 Two grommets per surface on tops 48" and 									
	larger • One grommet per surface on 42"and small-									
	er									
· ·	Single Corner Surfaces	24 x 42"	AWSC2442			WM				122#
	Flat T-edge, 74P edgePowder-coated finish on legs	24 x 48"	AWSC2448			WM				148#
	Single grommet located in rear corner Left and right adjustment control location	30 x 42"	AWSC3042			WM				132#
	 Left and right adjustment control location 	30 x 48"	AWSC3048			WM				140#
AWS										
			A	B	•				6	

HOW TO ORDER

Indicate the following information on order

- 1. Quantity of each item.
- 2. Model number, including options. See "How To Build a Model Number".
- 3. Any special service required.

Note: • The indicates that a choice is required.

 The absence of the indicates that no choice is required.

HOW TO BUILD A MODEL NUMBER

- A Select basic model.
- B Select edge style.

= Flat Vinyl T-edge = 74P edge

• Select horizontal wire management

Add upcharge to unit price for WW

= No Wire Management Trough = Wire Management Trough

Select modesty panel option. Add upcharge to unit price for WM

= w/ Modesty Panel

 Select trim color for edge and painted surfaces.

= Black

LG = Light Tone = Warm Grey

Trim color selection includes paint and leg insert/wire management (plastic component) colors.

Select base option.

= With Glides - Standard = With Casters; add \$40

6 Select laminate surface.

LCX	= Cherry Storm
LGE	= Grey
LKM	= Kensington Maple
LMR	= Misted Zephyr
LSR	= Shadow Zephyr
LSV	= Silicon evolv

INFORMATION

Order QuantityMaximum WorkZone® Order Quantity - 5 worksurfaces



Adjustable WorkZone® Worksurfaces

Flat Vinyl T-Edge (BN)	74P Edge (74P)	Wire add t price	o list	Modes Panel add to price	
\$ 1104	\$ 1158	\$	40	\$	39
1169	1227		51		42
1125	1179		40		39
1198	1259		51		42

\$ 1200	\$ 1260	\$ 60	6 \$	91
1243	1367	8	1	94
1213	1274	8:	1	94
1228	1289	8	1	94

SPECIAL SERVICES

Special Carton Marking

With specially marked information

Shipping
Delivered. Shipped k.d. freight prepaid
f.o.b. Manitowoc, Wisconsin 54220 factory. Freight class #70.

700 Series® Desk

Desk/Returns/Corner

			MODEL NU	MBER						
	MODEL	D x W x H	Basic Model	Edge Style	Modesty Panel	Grommets	Desk Color	Laminate Color	Trim/ Edge Color	Approx. Packaged Weight
	Desk • Consists of top, two end modesty panels,	24 x 60 x 29" 24 x 72 x 29"	7D/D2460 7D/D2472	74P 74P						104# 118#
	wire managment channel and required hardware • Wire management access between top and	30 x 60 x 29" 30 x 72 x 29"	7D/D3060	74P						127#
7DWSU	modesty panel Full modesty panels extend to the floor, partial modesty panels are raised off floor	30 X 72 X 29	7D/D3072	74P						144#
	8-3/8" • Modesty panels on 36" deep desks are set									
	in 6" • Pedestals to be specified separately • Available 29" high only									
	Returns	24 x 36 x 29"	7D/R2436	74P						67#
7DWSU	Consists of top, end panel, modesty panel, wire management channel and required hardware Field changeable Right or Left Includes level connector Partial modesty panels are raised off floor 8-3/8"	24 x 42 x 29"	7D/R2442	74P						73#
	Wire management access between top and modesty panel Available in 29" height only									
7DWSU	Corner Consists of top, two end panels, two modesty panels and required hardware Full modesty panels extend to floor, partial modesty panels are raised off floor 8-3/8" Wire management access between top and modesty panel Includes end panel grommets for wire pass-through Includes a center grommet Available in 29" high only	24 x 42 x 29"	7D/CU2442	74P		G				103#
			A	B	•	•	•	•	G	

HOW TO ORDER

Indicate the following information on order

- Quantity of each item.
 Model number, including options. See
 "How To Build a Model Number".
- 3. Any special service required.

Note: • The indicates that a choice is required.

 The absence of the indicates that no choice is required.

HOW TO BUILD A MODEL NUMBER

- A Select basic model.
- B Select edge style. **74P** = 74P edge
- Select modesty panel style. = Full = Partial
- Select grommets. **G** = Grommets - left and right;

NG = No grommets

- Select desk color. = Black = Light Tone LG = Warm Grey WG
- Select laminate color. **LCX** = Cherry Storm

LGE	= Grey
LKM	= Kensington Maple
LMR	= Misted Zephyr
LSR	= Shadow Zephyr
LSV	= Silicon evolv

G Select trim/edge color. **TBL** = Black TLG = Light Tone
TWG = Warm Grey

Color selection will also apply to the accessory color and grommet color.

INFORMATION

Order Quantity Maximum 700 Series® Desk Order Quantity - 5 desks



700 Series® Desk Desk/Returns/Corner

Delivered Pricing
\$ 727
813
869
939
\$ 635
669
\$ 915

SPECIAL SERVICES

Special Carton Marking

With specially marked information

N/C

Shipping
Delivered. Shipped k.d. freight prepaid
f.o.b. Pembroke, Ontario K8A 6X7 factory. Freight class #70.

700 Series® Desk

			MODEL N	UMBER	R					
	MODEL	D x W x H	Basic Model	Edge Style	Modesty Panel	Grommets	Desk Color	Laminate Color	Trim/ Edge Color	Approx. Packaged Weight
	Bridges Consists of top, modesty panel, wire management channel and required hardware Includes two level connectors	20 x 48 x 29"	7D/B2048	74P						63#
		24 x 48 x 29"	7D/B2448	74P						70#
7DWSU	 Full modesty panels extend to the floor, partial modesty panels are raised off floor 									
	8-3/8"									
	 Wire management access between top and modesty panel 									
	Available in 29" height only									
			A	B	•	•		•	•	

HOW TO ORDER

Indicate the following information on order

- Quantity of each item.
 Model number, including options. See "How To Build a Model Number".
- 3. Any special service required.

Note: • The indicates that a choice is required.

 The absence of the indicates that no choice is required.

HOW TO BUILD A MODEL NUMBER

- A Select basic model.
- B Select edge style. **74P** = 74P edge
- Select modesty panel style.

 F = Full = Partial
- Select grommets. **G** = Grommets - left and right; add \$49

 NG = No grommets

- Select desk color. BL = Black = Light Tone LG = Warm Grey WG
- Select laminate color. **LCX** = Cherry Storm

LGE	= Grey
LKM	= Kensington Maple
LMR	= Misted Zephyr
LSR	= Shadow Zephyr
LSV	= Silicon evolv

G Select trim/edge color. TBL = Black TLG = Light Tone
TWG = Warm Grey

Color selection will also apply to the accessory color and grommet color.

INFORMATION

Order Quantity Maximum 700 Series® Desk Order Quantity - 5 desks



700 Series® Desk Bridges

Delivered Pricing

\$ 638

638

SPECIAL SERVICES

Special Carton Marking

With specially marked information

N/C

Shipping
Delivered. Shipped k.d. freight prepaid
f.o.b. Pembroke, Ontario K8A 6X7 factory. Freight class #70.

700 Series® Desk Overhead Storage

			MODEL NUN	/IBER			
	MODEL	WxDxH	Basic Model	Enamel Color	Assembly	Key Option	Approx. Packaged Weight
7DOSU	Closed Overhead (one door) - Steel For use on rectangular worksurface Clearance between overhead and worksurfaces is 19" to underside of shelf Formed steel wire management in end panels for cord access Doors recede inside overhead on rack and pinion system Overhead will accomodate task lights Tackboard/Screen, if any, must be ordered separately	60 x 14 x 36"	7D/0SD60/S				105#
7DOSU	Closed Overhead (two doors) - Steel For use on rectangular worksurfaces Clearance between overhead and worksurfaces is 19" to underside of shelf Formed steel wire management in end panels for cord access Two doors recede inside overhead on rack and pinion system Overhead will accomodate task lights Tackboard/Screen, if any, must be ordered separately	72 x 14 x 36"	7D/0SD72/S	•	•	•	123#

HOW TO ORDER

Indicate the following information on order

- Quantity of each item.
 Model number, including options. See
 "How To Build a Model Number".
- 3. Any special service required.

Note: •The indicates that a choice is required.

• The absence of the indicates that no choice is required.

HOW TO BUILD A MODEL NUMBER

A Select basic model.

B Select enamel color. = Black

LG = Light Tone WG = Warm Grey

Select assembly option.

UAS = Unassembled
WAS = Assembled; add \$103

Select key option.

KA = Key alike = Key standard NLC = No lock core

INFORMATION

Order QuantityMaximum WorkZone® Order Quantity - 5 overheads



700 Series® Desk Overhead Storage

Delivered Pricing

\$ 761

\$ 939

SPECIAL SERVICES

Special Carton Marking

With specially marked information

N/C

Shipping
Delivered. Shipped k.d. freight prepaid
f.o.b. Pembroke, Ontario K8A 6X7 factory. Freight class #70.

700 Series® Desk

Tackboards/Screens

			MODEL NUM	/IBER		
	MODEL	WxH	Basic Model	Fabric Color	Enamel Color	Approx. Packaged Weight
	Tackboards/Screens	60 x 19"	7D/TB6019			24#
	 Fits under overstorage unit Metal brackets secure tackboard to back of desk top Brackets are painted color of the desk Allows wire pass-through 	72 x 19"	7D/TB7219			29#
4						
7DTBU	Dimensions are nominal					
	Corner-Tackboards/Screens 4	42 x 36"	7D/CTB4236			69#
	Fits 36", 42" or 48" cornerAvailable 36" high					
	 Brackets are painted the color of the desk 					
	 Allows wire pass-through Dimensions are nominal 					
7DTBU						
			A	B	•	

HOW TO ORDER

Indicate the following information on order

- Quantity of each item.
 Model number, including options. See
 "How To Build a Model Number".
- 3. Any special service required.

Note: • The indicates that a choice is required.

 The absence of the indicates that no choice is required.

HOW TO BUILD A MODEL NUMBER

A Select basic model.

B Select quick ship fabric options. Refer to the Vertical Surface Fabric

Pricing Addendum.

N1638 = Stone **N1639** = Mineral N1642 = Butterscotch **N1644** = Granite N1648 = Green Tea

 Select enamel color. BL = Black

= Light Tone LG WG = Warm Grey

INFORMATION

Order Quantity
Maximum 700 Series® Desk Order Quantity
- 5 tackboards/screens



700 Series® Desk Tackboards/Screens

Delivered Pricing Fabric Grade

\$ 380

435

\$ 944

SPECIAL SERVICES

Special Carton Marking

With specially marked information

N/C

Shipping
Delivered. Shipped k.d. freight prepaid
f.o.b. Pembroke, Ontario K8A 6X7 factory. Freight class #70.

Folding Chairs and Stools Folding Chairs - 05

			MODEL NUMBER	
	MODEL	Features	Basic Model	Approx. Packaged Weight
	Vinyl Upholstered	Beige Frame/Beige Vinyl	344DV/BE/VBE	12#
	Double hinge Coom wolded tubular steel from	Beige Frame/Brown Vinyl	344DV/BE/VBR	12#
	Seam-welded tubular steel frameHeavy-duty steel seat and backrest	Warm Grey Frame/Blue Vinyl	344DV/WG/VBH	12#
	 Double-riveted crossbraces, front and rear 	Warm Grey Frame/Black Vinyl	344DV/WG/VBL	12#
	7/8" polyfoam backrest pad1-3/8" polyfoam seat pad	Warm Grey Frame/Burgundy Vinyl	344DV/WG/VBU	12#
a M	Higher back for comfort	Warm Grey Frame/Grey Vinyl	344DV/WG/VGY	12#
FC 8				
	Fabric Upholstered Double hinge Seam-welded tubular steel frame Heavy-duty steel seat and backrest	Beige Frame/Beige Fabric	344DF/BE/FBE	12#
		Black Frame/Charcoal Fabric	344DF/BL/FCH	12#
		Brown Frame/Walnut Fabric	344DF/BR/FWA	12#
	 Double-riveted crossbraces, front and rear 7/8" polyfoam backrest pad 	Warm Grey Frame/Blue Fabric	344DF/WG/FBH	12#
	1-3/8" polyfoam seat pad Higher back for comfort	Warm Grey Frame/Burgundy Fabric	344DF/WG/FBU	12#
, R		Warm Grey Frame/Grey Fabric	344DF/WG/FGY	12#
FC				
	Cushioned Fabric Upholstered	Beige Frame/Beige Fabric	354DF/BE/FBE	13#
	 Double hinge Seam-welded tubular steel frame 	Black Frame/Charcoal Fabric	354DF/BL/FCH	13#
	 Heavy-duty steel seat and backrest 	Brown Frame/Walnut Fabric	354DF/BR/FWA	13#
	 Double-riveted crossbraces, front and rear 7/8" polyfoam backrest pad 	Warm Grey Frame/Blue Fabric	354DF/WG/FBH	13#
	 2" polyfoam seat pad 	Warm Grey Frame/Burgundy Fabric	354DF/WG/FBU	13#
, II, A	Higher back for comfort	Warm Grey Frame/Grey Fabric	354DF/WG/FGY	13#
FC				
			1	



Indicate the following information on order

- 10 III.

 1. Quantity of each item.

 2. Model number, including options. See "How To Build a Model Number".

 3. Any special service required.

Note: • The indicates that a choice is

• The absence of the indicates that no choice is required.

HOW TO BUILD A MODEL NUMBER



A Select base model.

INFORMATION

Cartoning Model 344DV - 4 units per carton Model 344DF - 4 units per carton Model 354DF - 4 units per carton

Order Quantity
Maximum Folding Chairs - 05 Order
Quantity - 100 cartons of 4



Folding Chairs and Stools Folding Chairs - 05

Deliv	vered Pricing
	67
	67
	67
	67
	67
	67
	72
	72
	72
	72
	72
	72
Φ.	
	83
	83 83
	83
	83
	83

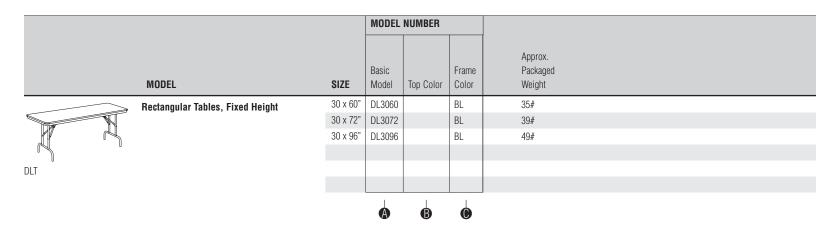
SPECIAL SERVICES

Special Carton Marking

With specially marked information

ShippingShipped **assembled f.o.b.** (freight excluded) or freight prepaid f.o.b. (delivered) Tupelo, Mississippi 38804 factory. Freight class #85.

DuraLite® Lightweight Folding Tables



HOW TO ORDER

Indicate the following information on order

- 1. Quantity of each item.
- 2. Model number, including options. See "How To Build a Model Number".
- 3. Any special service required.

Note: • The indicates that a choice is

 The absence of the indicates that no choice is required.

HOW TO BUILD A MODEL NUMBER

- A Select basic model.
- **B** Select top color.

Includes top and bottom shell and edge

= Blue Grey TSA = Sand TWA = Walnut *

 Select frame color. = Black

INFORMATION

Order Quantity

Maximum DuraLite® Tables Order Quantity - 100 tables



DuraLite® Lightweight Folding Tables

Delivered Pricing

\$ 370

401

436

SPECIAL SERVICES

Special Carton Marking

With specially marked information

N/C

Shipping

Shipped assembled f.o.b. (freight excluded) or freight prepaid f.o.b. (delivered) Tupelo, Mississippi 38804 factory. Freight class #85.

Heritage Basic Folding Tables

					MODEL N	UMBER	}	
					model in		· 	
		MODEL	Features	SIZE	Basic Model	Edge Color	Frame Color	Approx. Packaged Weight
141	TZ V	Heritage Basic Fixed Height Folding	Gray Matrix Laminate	18 x 72"	SB6/LGX	EWG	WG	47#
H		Table - Solid Core Non marring polypropylene feet match	Oak Laminate	18 x 72"	SB6/LOA	EBL	BE	47#
		frame	Walnut Laminate	18 x 72"	SB6/LWA	EBL	BE	47#
		 High-pressure laminate with color match- ing bullnose edging 	Gray Matrix Laminate	18 x 96"	SB8/LGX	EWG	WG	57#
BFT		 Powder coat finish on legs, frame and 	Oak Laminate	18 x 96"	SB8/LOA	EBL	BE	57#
		apron • Legs equipped with safety lock	Walnut Laminate	18 x 96"	SB8/LWA	EBL	BE	57#
		Legs equipped with salety lock Legs fold flat within frame for ease of storage Contoured legs provide additional leg room One piece steel apron	Gray Matrix Laminate	30 x 60"	NB5/LGX	EWG	WG	59#
			Oak Laminate	30 x 60"	NB5/LOA	EBL	BE	59#
			Walnut Laminate	30 x 60"	NB5/LWA	EBL	BE	59#
			Gray Matrix Laminate	30 x 72"	NB6/LGX	EWG	WG	68#
			Oak Laminate	30 x 72"	NB6/LOA	EBL	BE	68#
			Walnut Laminate	30 x 72"	NB6/LWA	EBL	BE	68#
			Gray Matrix Laminate	30 x 96"	NB8/LGX	EWG	WG	85#
			Oak Laminate	30 x 96"	NB8/LOA	EBL	BE	85#
			Walnut Laminate	30 x 96"	NB8/LWA	EBL	BE	85#
			Gray Matrix Laminate	36 x 72"	WB6/LGX	EWG	WG	76#
			Oak Laminate	36 x 72"	WB6/LOA	EBL	BE	76#
			Walnut Laminate	36 x 72"	WB6/LWA	EBL	BE	76#
			Gray Matrix Laminate	36 x 96"	WB8/LGX	EWG	WG	103#
			Oak Laminate	36 x 96"	WB8/LOA	EBL	BE	103#
			Walnut Laminate	36 x 96"	WB8/LWA	EBL	BE	103#
			Gray Matrix Laminate	60" x Dia.	RB5/LGX	EWG	WG	92#
			Oak Laminate	60" x Dia.	RB5/LOA	EBL	BE	92#
			Walnut Laminate	60" x Dia.	RB5/LWA	EBL	BE	92#
					A	B	•	

HOW TO ORDER

Indicate the following information on order

- 1. Quantity of each item.
 2. Model number, including options. See "How To Build a Model Number".
- 3. Any special service required.

Note: •The indicates that a choice is

 The absence of the indicates that no choice is required.

HOW TO BUILD A MODEL NUMBER

A Select basic model.

B Select edge color. EBL = Black

EWG = Warm Grey

Select frame color.

= Beige = Warm Grey WG

INFORMATION

Order Quantity

Maximum Heritage Tables Order Quantity - 100 tables



Heritage Basic Folding Tables

Delivered Pricing
\$ 139
139
139
159
159
159
179
179
179
189
189
189
209
209
209
219
219
219
239
239
239
269
269
269

SPECIAL SERVICES

Special Carton Marking

With specially marked information

N/C

Shipping

Shipped assembled f.o.b. (freight excluded) or freight prepaid f.o.b. (delivered)
Tupelo, Mississippi 38804 factory. Freight class #85.

Index

Model No.	Description	Page	Model No.	Description	Page
344DF/BE/FBE	Folding Chairs - 05: Fabric Upholstered	86	PR35FX	Fixed Leg: Round Tables, LX Base	26
344DV/BE/VBE	Folding Chairs - 05: Vinyl Upholstered	86	PRYP	Perry® Chairs: Armless Stack Chair	24
354DF/BE/FBE	Folding Chairs - 05: Cushioned Fabric Upholstered	86	PS35FX	Fixed Leg: Square Tables, LX Base	26
7D/B2048	Bridges: Bridges	80	RAPNAP	Rapture® Chairs and Stools: Four-Leg Armless Chair	14
7D/CTB4236	Tackboards/Screens: Corner-Tackboards/Screens	84	RAPWAP	Rapture® Chairs and Stools: Four-Leg Armchair	14
7D/CU2442	Desk/Returns/Corner: Corner	78	S7B/3625515	700 Series® 15" Deep: 28-17/32" High	50
7D/D2460	Desk/Returns/Corner: Desk	78	S7B/3651015	700 Series® 15" Deep: 54-9/16" High	50
7D/0SD60/S	Overhead Storage: Closed Overhead (one door) - Steel	82	S7L/302402D	700 Series® Drawer Units: 27" File, 2 High	44
7D/0SD72/S	Overhead Storage: Closed Overhead (two doors) - Steel	82	S7L/305255D	700 Series® Drawer Units: 56-3/32" File, 5 High	44
7D/R2436	Desk/Returns/Corner: Returns	78	S7L/363603D	700 Series® Drawer Units: 39-1/4" File, 3 High	44
7D/TB6019	Tackboards/Screens: Tackboards/Screens	84	S7L/364804D	700 Series® Drawer Units: 51-1/2" File, 4 High	44
96NAL	Versa® Standard Chairs and Stools: Four-Leg Armless	16	S7L/366155D	700 Series® Drawer Units: 65-9/32" File, 5 High	46
	Chair		S7L/366755M	700 Series® Cupboard/Lateral: 71-13/32" File	48
96NAS	Versa® Standard Chairs and Stools: Sled Base Armless	16	S7P/1520FBBF	700 Series®: Pedestal - BBF	56
	Chair		S7P/1520FFF	700 Series®: Pedestal - FF	56
96WAL	Versa® Standard Chairs and Stools: Four-Leg Armchair	16	S7P/1520FPBF	700 Series®: Pedestal - PBF	56
96WAS	Versa® Standard Chairs and Stools: Sled Base Armchair	16	S7P/1520MBF	700 Series®: Pedestal - BF	56
AWS2448	Worksurfaces: Single Surfaces	76	S7P/1524HBBF	700 Series®: Pedestal - BBF	58
AWSC2442	Worksurfaces: Single Corner Surfaces	76	S7P/1524HFF	700 Series®: Pedestal - FF	58
DL3060	Rectangular Tables, Fixed Height	88	S7P/1524HPBF	700 Series®: Pedestal - PBF	58
EL/302D	Lateral Files: 27-1/8" File, 2 High	34	S7V/15302DFB	700 Series® Letter/Legal Size Documents: 25-3/4" File, 2	52
EL/305D	Lateral Files: 64-1/8" File, 5 High	34	37 V/ 13302D1 D	High-Letter Size	JZ
EL/363D	Lateral Files: 38-1/4" File, 3 High	34	S7V/15304DFB	700 Series® Letter/Legal Size Documents: 48" File, 4 High-	52
			37 V/ 13304DFD		32
EL/364D	Lateral Files: 49-3/8" File, 4 High	34	C7\//1E CF	Letter Size	ΕΛ
ENGP/AA	Engage® Chairs and Stools: Armchair with Height	10	S7V/15CF	Compressor	54
ENOD/EA	Adjustable Arm, Pivoting Armcaps	40	S7V/18302DFB	700 Series® Letter/Legal Size Documents: 25-3/4" File, 2	52
ENGP/FA	Engage® Chairs and Stools: Fixed Arm Chair	10	0=1///0004050	High-Legal Size	=0
ENGP/NA	Engage® Chairs and Stools: Armless Chair	10	S7V/18304DFB	700 Series® Letter/Legal Size Documents: 48" File, 4 High-	52
ENGSP/AA	Engage® Chairs and Stools: Arm Stool with Height	12		Legal Size	
	Adjustable Arm, Pivoting Armcap		T155F	Fixed Leg: Rectangular Tables, T Base	30
ENGSP/FA	Engage® Chairs and Stools: Fixed Arm Stool	12	T155ST	Folding Leg: Rectangular Tables, T Base	32
ENGSP/NA	Engage® Chairs and Stools: Armless Stool	12	T412BF3	Fixed Leg: Boat Shape Tables, TT Base	30
EP24FBBF	Freestanding: Pedestal - BBF	40	TLFAP	Torsion® Stack Chairs: Four-Leg Armchair	18
EP24FFF	Freestanding: Pedestal - FF	40	TLNAP	Torsion® Stack Chairs: Four-Leg Chair	18
EP24FPBF	Freestanding: Pedestal - PBF	40	T036F	Fixed Leg: Racetrack Tables (Oval), T and TT Bases	30
EP24HBBF	Hanging: Pedestal - BBF	42	T036ST	Folding Leg: Racetrack Tables (Oval), T or TT Base	32
EP24HFF	Hanging: Pedestal - FF	42	TR35FX	Fixed Leg: Round Tables, X Base	30
EP24HPBF	Hanging: Pedestal - PBF	42	TS35FX	Fixed Leg: Square Tables, X Base	30
EP24MBBF	Mobile: Pedestal - BBF	38	TSFAP	Torsion® Stack Chairs: Full Sled Base Armchair	18
EP24MFF	Mobile: Pedestal - FF	38	TSNAP	Torsion® Stack Chairs: Full Sled Base Chair	18
EP24MPBF	Mobile: Pedestal - PBF	38	UTLN30	Universal Tasklights: Magnetic Ballast, Normal Power Factor	74
EV/1518CF	Vertical Files/Accessories: Compressor Follower/Divider	36		Task Light	
EV152D	Vertical Files/Accessories: 27-1/8" File, 2 High	36	WBW2430	Basic: Basic Worksurface	62
EV154D	Vertical Files/Accessories: 49-3/8" File, 4 High	36	WCC244224	Basic: Stand Alone Corner Curvilinear Worksurface	62
KI42/BR5	Kismet® Task Chairs: Midback Task Chair, Simple Function	4	WPW3060S	Transitional: Peninsula Side Mount Worksurface	68
KI44/BR5	Kismet® Task Chairs: Midback Task Chair, Advanced	4	WZOP30	Privacy Screens: Overhead Privacy Screen	70
	Function		WZPP244872	Basic: Piano Peninsula Worksurface	64
KI46/BR5	Kismet® Task Chairs: Highback Task Chair, Simple Function	4	WZPT244872	Basic: "P" Shaped Peninsula Worksurface	64
KI47/BR5/CH	Kismet® Task Stool: Highback Stool	6	WZSS244872	Basic: Square Shoe Worksurface	66
KI48/BR5	Kismet® Task Chairs: Highback Task Chair, Advanced	4	WZUF30	Universal Overhead Storage: Universal Overhead Cabinet	72
	Function			with Fabric Door	
KI62	Impress® Task Chairs: Impress® Task Chair - Free Float	8			
MSP	Maestro® Chairs: Stack Chair	20			
MX	Matrix® Chairs: Armless Stack Chair	22			
NB5/LGX	Heritage Basic Fixed Height Folding Table - Solid Core	90			
P155F	Fixed Leg: Rectangular Tables, T Base	26			
P155ST	Folding Leg: Rectangular Tables, T Base	28			
P412BF3	Fixed Leg: Boat Shape Tables, TT Base	26			
P036F	Fixed Leg: Boat Stiape Tables, 11 Base Fixed Leg: Racetrack Tables, T and TT Bases	26			
PO36ST					
1 00001	Folding Leg: Racetrack Tables (Oval), TT Base	28			

Index



QUICK SHIP PURCHASE ORDER COVER SHEET Fax Order to 1-800-405-2264



	DATE	
FROM	# OF PAGES	
QUICK SHIP PROGRAM REQUIREMENTS	Purchase Order #	
 A completed Quick Ship Purchase Order Cover Sheet must accompany all Quick Ship Purchase Orders. All products on purchase order must be identified Quick Ship model number and options. All Quick Ship products will ship directly from the 	Customer Name Account # Address City/State/Zip Order Contact Name Order Contact Phone Order Contact Email	
 KI manufacturing facility in 10 working days or less. All Quick Ship purchase orders received after 2PM CST will be acknowledged as received the next working day. 	Order Contact Fax KI Quote(s) # Contract # DELIVERY INFORMATI	ON
 All Quick Ship purchase orders must be received with complete and correct information. If an order is received with missing, incomplete, or incorrect information, the quick ship leadtime will not begin until all questions are confirmed in writing. All Quick Ship purchase orders received are non-cancellable and non-returnable. 	Ship To Address City/State/Zip Mark For NOTES DELIVERY CONTACT Primary Name Primary Phone Secondary Name Secondary Phone	INFORMATION
	CALL BEFORE DELIVE If yes:	RY Yes No 24hrs 48hrs 72hrs Other
	RECEIVING Hours of Operation Truck Size Limitation	

QSP QSP QSP QSP QSP

You make the rules. We make the rest.®

Of course KI solutions work better for you. They're made for you. No one pays more attention to customer needs than we do. We don't design our furniture to win awards (even though it does). We don't rely on one-size-fits-all solutions (even though they would make our life easier). We find out what the market needs. And, we make it. The same applies to our service, distribution...everything we do. KI solutions work, because we're working for you.

KI 1330 Bellevue Street P.O. Box 8100 Green Bay, Wisconsin 54302-8100 1-800-424-2432 www.ki.com

KI and Working for You are registered trademarks of Krueger International, Inc.

© 2007 KI All Rights Reserved. Litho in USA. Code KI-11450/KI/IP/307